XII SERBIAN CONFERENCE ON SPECTRAL LINE SHAPES IN ASTROPHYSICS

BOOK OF ABSTRACTS

Eds. Dragana Ilić, Evgeny Stambulchik, Andjelka Kovačević and Luka Č. Popović



XII SERBIAN CONFERENCE ON SPECTRAL LINE SHAPES IN ASTROPHYSICS

June 3 - 7, 2019, Vrdnik, Serbia

Scientific Organizing Committee:

Local Organizing Committee:

Dragana Ilić (Serbia)

Co-chair

Evgeny Stambulchik (Israel)

Co-chair

Andjelka Kovačević Chair

> Saša Simić Secretary

Victor Afanasiev (Russia)

Robert Beuc (Croatia)

Milan S. Dimitrijević (Serbia)

Darko Jevremović (Serbia)

Wolfram Kollatschny (Germany)

Evangelia Lyratzi (Greece)

Evencio Mediavilla (Spain)

Gillian Peach (United Kingdom)

Luka Č. Popović (Serbia)

Jagoš Purić (Serbia)

Sylvie Sahal-Bréchot (France)

Vladimir Srećković (Serbia)

Jack Sulentic (Spain)

Roland Stamm (France)

Nataša Bon Maša Lakićević Sladjana Marčeta Mandić Nenad Milovanović Nemanja Rakić Marko Stalevski

Organized by: Faculty of Mathematics, University of Belgrade

Co-organizer: Astronomical Observatory Belgrade

Co-organizer: Faculty of Sciences, University of Kragujevac

Partners: Open astronomy journal

Published by: Faculty of Mathematics, University of Belgrade, Studentski trg 16,

11000 Belgrade, Serbia

The publication of this issue is financially supported by the Ministry of Education,

Science and Technological Development of the Republic of Serbia

Website: http://www.scslsa.matf.bg.ac.rs or http://servo.aob.rs/scslsa12/

Cover image design: Saša Simić

Computer text design: Tanja Milovanov

ISBN 978-86-7589-134-5

Printed by: Donat Graf d.o.o. offset & digital, Vučka Milićevića 29, Beograd

Number of copies: 90

XII SERBIAN CONFERENCE ON SPECTRAL LINE SHAPES IN ASTROPHYSICS

BOOK OF ABSTRACTS

Eds. Dragana Ilić, Evgeny Stambulchik, Andjelka Kovačević and Luka Č. Popović



CONTENTS

INVITED LECTURES

M. Koubiti:
SPECTRAL LINES ISSUES OF HYDROGEN AND IMPURITY
EMITTERS IN FUSION PLASMAS
H. Lamy, M. Barthélemy, J. Lilensten and G. Cessateur: POLARISATION OF AURORAL LINE EMISSIONS ON EARTH: A REVIEW
P. Møller: ABS- AND EM-LINE PROFILES OF DLA SELECTED GALAXIES: THE SIGNATURE OF DARK MATTER HALO PROFILES
C. Parigger: LABORATORY HYDROGEN LASER-PLASMA AND WHITE-DWARF STARS LINE SHAPES
G. Peach, S. Yurchenko, K. Chubb, I. Baraffe, M. Phillips and P. Tremblin: THE RESONANCE LINES OF SODIUM AND POTASSIUM IN BROWN DWARF SPECTRA
L. Č. Popović: SPECTRAL LINES AND SUPERMASSIVE BLACK HOLE MASS MEASUREMENTS
J. Rosato, I. Hannachi and R. Stamm: MODELING OF HYDROGEN BALMER LINES FOR THE DIAGNOSTIC OF MAGNETIC WHITE DWARF ATMOSPHERES
P. A. M. van Hoof, M. Chatzikos, F. Guzmán, R. J. R. Williams and G. J. Ferland: CURRENT AND FUTURE DEVELOPMENT OF THE PHOTOIONIZATION CODE CLOUDY
A. Zakharov: OBSERVATIONAL TESTS OF GENERAL RELATIVITY AND ALTERNATIVE THEORIES OF GRAVITY WITH GALACTIC CENTER OBSERVATIONS USING CURRENT AND FUTURE LARGE OBSERVATIONAL FACILITIES
PROGRESS REPORTS
A. Almodlej, N. Alwadie, N. Ben Nessib and M. S. Dimitrijević: ON THE STARK BROADENING OF SOME Cr II SPECTRAL LINES IN PLASMA
N. Alwadie, A. Almodlej, N. Ben Nessib and M. S. Dimitrijević: ATOMIC STRUCTURE OF THE CARBON LIKE ION Ca XV
A. Antoniou, D. Stathopoulos, E. Danezis, E. Lyratzi and D. Tzimeas: TIME SCALE VARIATIONS OF C IV AND Si IV P-CYGNI PROFILES IN THE UV SPECTRUM OF THE O-STAR HD 93521

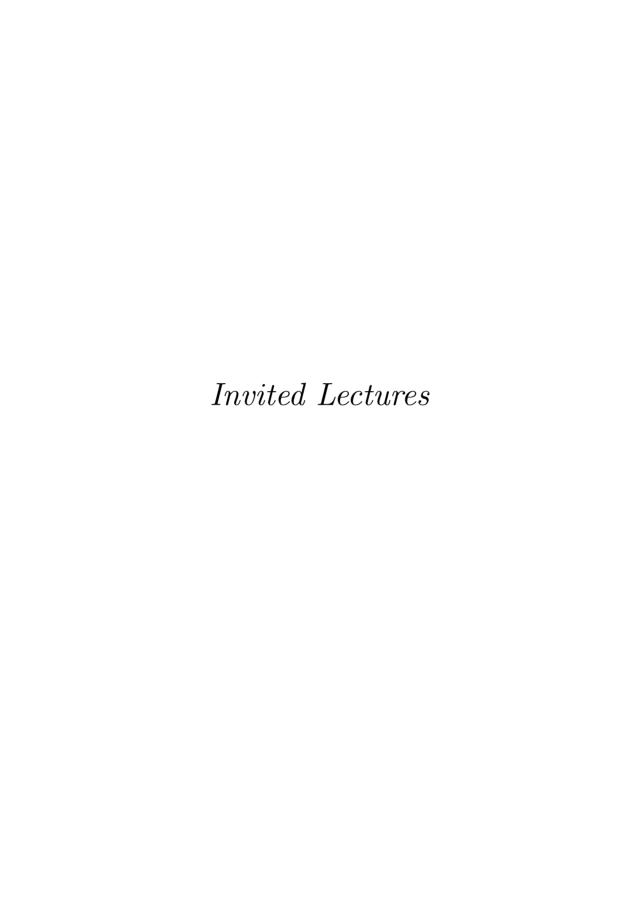
E. Bon, N. Bon, P. Marziani and V. Ganci: POSSIBLE SUPERMASSIVE BINARY BLACK HOLE SIGNATURES IN SOME AGN
S. Chen, G. La Mura, M. Berton, E. Congiu, F. Di Mille, S. Ciroi, L. Foschini and J. H. Fan: X-RAY SPECTRAL PROPERTIES OF NARROW-LINE SEYFERT 1 GALAXIES IN THE 6DFGS
A. Chougule, N. Przybilla and M. S. Dimitrijević: THE IMPACT OF IMPROVED STARK-BROADENING WIDTHS ON THE MODELLING OF DOUBLE-IONIZED CHROMIUM LINES IN EARLY-TYPE STARS
M. S. Dimitrijević: STARK BROADENING DATA FOR SPECTRAL LINES OF RARE- EARTH ELEMENTS: EXAMPLE OF Tb II, Tb III and Tb IV
I. Hannachi, M. Meireni, J. Rosato, R. Stamm and Y. Marandet: SIMULATION CALCULATIONS OF HYDROGEN LINES SUBMITTED TO OSCILLATING ELECTRIC FIELDS
L. Haouas, K. Touati and M. T. Meftah: COLLISONAL CONTRIBUTION TO THE SPECTRAL LINE SHAPE IN MAGNETIZED PLASMAS
W. Kollatschny, M. Ochmann and P. Weilbacher: MUSE OBSERVATIONS OF THE MERGING AGN SYSTEM NGC6240 47
A. Kovačević, L. Č. Popović and D. Ilić: PERIODICITY DETECTION IN THE BROAD LINE AND CONTINUUM LIGHT CURVES OF ACTIVE GALACTIC NUCLEI
D. V. Kozlova, A. V. Moiseev and A. A. Smirnova: EXTENDED IONIZED-GAS STRUCTURES IN SEYFERT 2 GALAXY MRK 78
M. Lakićević and L. Č. Popović: THE MID-INFRARED AND OPTICAL SPECTRAL LINE PARAMETERS FOR NLS1 AND BLS1 OBJECTS
E. Lyratzi, D. Stathopoulos, E. Danezis, A. Antoniou and D. Tzimeas: VARIABILITY OF Si IV AND C IV BROAD ABSORPTION AND EMISSION LINES OF WOLF-RAYET STARS, CATACLYSMIC VARIABLES, HOT EMISSION STARS AND QUASARS USING GR MODEL AND ASTA SOFTWARE
Z. Majlinger, M. S. Dimitrijević and V. A. Srećković: REGULARITIES AND SYSTEMATIC TRENDS ON Lu III STARK WIDTHS

P. Marziani, E. Bon, N. Bon, M. D'Onofrio, A. del Olmo, C. A. Negrete and D. Dultzin:
QUASAR EMISSION LINES AS VIRIAL LUMINOSITY ESTIMATORS 53 L. Nagli, E. Stambulchik and Y. Raichlin:
POLARIZATION EFFECTS IN LASER-INDUCED PLASMA LASERS
A. Ortiz-Mora, C. Yubero, A. Sarsa, M. S. Dimitrijević and A. Díaz-Soriano: A NEW METHOD TO FIT LINE PROFILES FROM PLASMA WITH A SUM OF VOIGT PROFILES
S. Panda, P. Marziani and B. Czerny: MAIN TRENDS OF THE MAIN SEQUENCE – THE CRUCIAL EFFECT OF VIRIAL FACTOR
L. Č. Popović and S. Simić: VARIABILITY IN SUPER MASSIVE BLACK HOLE BINARIES
N. Rakić, D. Ilić and L. Č. Popović: VARIABILITY OF EMISSION LINES OF LARGE SAMPLE OF TYPE 1 AGN FROM THE SDSS-RM PROJECT
 D. V. Savić, L. Č. Popović, R. W. Goosmann, F. Marin and V. L. Afanasiev: MODELING THE BROAD EMISSION LINE POLARIZATION IN ACTIVE GALACTIC NUCLEI
E. Shablovinskaya: THE INTRADAY VARIABILITY OF THE POLARIZATION VECTOR DIRECTION IN AGN S5 0716+714
Dj. Spasojević, N. Ivanović, N. Šišović, N. Nedić and N. Konjević: ON THE SPECTRAL SHAPES OF Ne II LINES RECORDED FROM THE CATHODE FALL REGION OF AN ABNORMAL GLOW DISCHARGE 62
V. A. Srećković, M. S. Dimitrijević and Lj. M. Ignjatović: CHEMI-IONIZATION/RECOMBINATION PROCESSES IN THE BROAD-LINE REGION OF AGNs
M. Stalevski: TOWARDS A NEW PARADIGM OF DUST STRUCTURE IN AGN: CIRCINUS GALAXY AND BEYOND
R. Stamm, I. Hannachi, M. Meireni, J. Rosato and Y. Marandet: SATELLITE SPECTRA FOR HYDROGEN PERTURBED BY OSCILLATING FIELDS
D. Stathopoulos, E. Danezis, E. Lyratzi, A. Antoniou and D. Tzimeas: THE MULTICOMPONENT NATURE OF Ly α , N V, Si IV, C IV BALS OF L131912 39+534720 5

A. Tijani, M. T. Meftah and K. Touati: THE INFLUENCE OF THE MAGNETIC FIELD ON THE ELECTRIC PROPERTIES IN WARM AND HIGH DENSE PLASMA 67	7
D. Tzimeas, D. Stathopoulos, E. Danezis, E. Lyratzi and A. Antoniou: EXPLORING THE POTENTIAL OF ASTA SOFTWARE IN ANALYSING BROAD EMISSION AND ABSORPTION LINES	8
M. M. Vučetić, D. Ilić, O. Egovor, A. Moiseev, D. Onić, N. Petrov, B. Arbutina and D. Urošević: EMISSION-LINES OF THE DWARF ELLIPTICAL GALAXY NGC 185 69	9
POSTERS	
R. Aloui, H. Elabidi and S. Sahal-Bréchot: QUANTUM-MECHANICAL CALCULATIONS OF Ar XVI LINE WIDTHS	3
A. S. Altowyan, H. Elabidi and N. Ben Nessib: ON THE ATOMIC AND COLLISIONAL STRUCTURE OF THE ION Sc XVI	4
D. Alumot, E. Kroupp, E. Stambulchik, A. Starobinets, I. Uschmann and Y. Maron: DETERMINATION OF THE ION TEMPERATURE IN A HIGH-ENERGY-DENSITY PLASMA USING THE STARK EFFECT	5
M. Berton, F. Gabrielli, S. Ciroi and G. La Mura: AGN FEEDBACK IN OPTICAL LINES: [O III] PROPERTIES IN FLAT-SPECTRUM RADIO QUASARS AND NARROW-LINE SEYFERT 1	6
N. Bon, P. Marziani and E. Bon: PROBLEMS OF AUTOMATIC IDENTIFICATION OF EXTREME ACCRETING SOURCES	
L. Chmyreva and G. Beskin: ON SOME ASPECTS OF GALACTIC FEATURELESS-SPECTRUM SOURCES	8
M. Christova, M. S. Dimitrijević and S. Sahal-Bréchot: STARK BROADENING OF B I SPECTRAL LINES	9
M. S. Dimitrijević and A. Bultel: STARK BROADENING OF SPECTRAL LINES WITHIN $3s^5S^o$ - $3p^5P$ MULTIPLET OF NEUTRAL OXYGEN	
M. S. Dimitrijević, V. A. Srećković and Lj. M. Ignjatović: THE (n-n')-MIXING PROCESSES IN THE HYDROGEN CLOUDS IN BROAD-LINE REGION OF AGNs	1

R. Hamdi, N. Ben Nessib, S. Sahal-Bréchot and M. S. Dimitrijević: ON THE SEMICLASSICAL PERTURBATION STARK SHIFTS OF Ar II SPECTRAL LINES	82
Lj. M. Ignjatović, V. A. Srećković and M. S. Dimitrijević: PHOTOIONIZATION OF THE Li ₂ ⁺ , Na ₂ ⁺ and LiNa ⁺ MOLECULAR IONS IN ALKALI GEO-COSMICAL PLASMAS	83
D. Ilić, S. Ciroi, V. A. Srećković, M. S. Dimitrijević and L. Č. Popović: THE BROAD LINE REGION PHYSICS IN ACTIVE GALAXIES: ATOMIC PROCESSES IN THE SUPERMASSIVE BLACK HOLE VICINITY	84
I. Jankov and D. Ilić: MACHINE LEARNING AND THE QUASAR EMISSION LINE PROPERTIES	85
J. Kovačević-Dojčinović, M. Lakićević and L. Č. Popović: THE HIDDEN BROAD LINE REGION IN SPECTRA OF SEYFERT 2 GALAXIES	86
J. Kovačević-Dojčinović and L. Č. Popović: THE UV AND OPTICAL Fe II SEMI-EMPIRICAL MODELS AND THEIR APPLICATION FOR AGN TYPE 1 SPECTRA	87
M. Lakićević, L. Č. Popović and J. Kovačević-Dojčinović: UNDERSTANDING OF THE STANDARD MODEL OF AGN THROUGH THE OPTICAL AND MID-INFRARED SPECTROSCOPY	88
S. Marčeta-Mandić, J. Kovačević-Dojčinović, L. Č. Popović and M. Lakićević: THE CONNECTION BETWEEN BROAD H β RED ASYMMETRY AND GRAVITATIONAL REDSHIFT IN AGN TYPE 1	89
N. Milovanović and M. S. Dimitrijević: STARK BROADENING PARAMETERS USING SEMICLASSICAL METHOD OF SEVERAL S II MULTIPLETS	90
A. Murmantsev, A. Veklich, V. Boretskij and K. Lopatko: HYDROGEN BALMER SPECTRAL LINES IN SPECTROSCOPY OF UNDERWATER ELECTRIC SPARK DISCHARGE PLASMA	91
A. Nina, V. Čadež, M. Lakićević and L. Č. Popović: X-RADIATION SPECTRA IMPORTANT FOR THE D-REGION IONIZATION DURING SOLAR X-RAY FLARES	92
A. Nina and G. Nico: VARIATIONS IN SAR AND GNSS SIGNAL PROPAGATIONS IN THE LOW IONOSPHERE DUE TO INCREASE IN INTENSITY OF	
SPECTRAL LINES AND CONTINUUM DURING SOLAR X-RAY FLARES	93
M. Probst and W. Kollatschny: SPECTRAL VARIABILITY OF THE SEYFERT 1 GALAXY WPVS 48	94

H. Rakić and R. Beuc: INFLUENCE OF SPIN-ORBIT INTERACTION ON LONG-RANGE POTENTIAL CURVES OF Cs ₂ , Rb ₂ AND Rb-Cs MOLECULES	. 95
N. Rakić and D. Ilić: FITTING THE H β LINE IN TYPE 1 AGNs	. 96
V. A. Srećković, Lj. M. Ignjatović and M. S. Dimitrijević: THE COLLISIONAL ATOMIC PROCESSES: RYDBERG ALKALI ATOMS	. 97
J. M. Taylor, G. De Rosa and A. King: SPAMM – SPECTRAL PROPERTIES OF AGNs MODELED WITH MCMC	. 98
R. Uklein, E. Malygin, A. Grokhovskaya and A. Perepelitsyn: PHOTOMETRIC REVERBERATION MAPPING OF AGNs AT $0.1 < z < 0.8$. 99
M. Vukčević, A. Nina, V. Čadež and L. Č. Popović: THE INFLUENCE OF SOLAR RADIATION FLUX ON POSSIBLE STATIONARY AND LOCALIZED STRUCTURES IN IONOSPHERE	100
PROGRAMME of 12th SCSLSA. LIST OF PARTICIPANTS. AUTHORS' INDEX.	106



ACTIVE GALACTIC NUCLEI IN POLARIZED LIGHT

V. L. Afanasiev and E. Shablovinskaia

Special Astrophysical Observatory of Russian Academy of Science, Nizhnij Arkhyz, Russia

E-mail: vafan@sao.ru, e.shablie@yandex.com

The importance of applying polarimetry methods to the study of geometry, kinematics, and physical processes in active galactic nuclei (AGN) in polarized light is discussed. Since the central regions of AGNs are geometrically unresolved, polarimetry is an important addition to direct images, spectra and the time series of the variability. The polarimetric methods for the study of AGNs in the broad lines of the hydrogen series are considered in detail. Polarization contains information about the interaction of electromagnetic waves with the environment, so the study of sources in polarized light provides additional information about the physical processes in the central regions of the AGNs. An overview of the mechanisms of polarization formation, their connection with different structures and scales are provided. The technique of polarimetric observations, the difficulties of taking into account the depolarization introduced by different media on the way between the source and the observer, as well as examples of observations of polarization in different types of AGNs are described.

Invited Lecture

LINE SHAPES IN NARROW-LINE SEYFERT 1 GALAXIES: A TRACER OF PHYSICAL PROPERTIES?

M. Berton^{1,2}, I. Björklund³, A. Lähteenmäki^{2,3}, E. Järvelä^{2,4}, E. Congiu⁵ and G. Terreran⁶

¹Finnish Centre for Astronomy with ESO, University of Turku, Finland ² Aalto University Metsähovi Radio Observatory, Finland ³Aalto University Department of Electronics and Nanoengineering, Finland ⁴ University of California, Santa Barbara, USA ⁵Las Campanas Observatory - Carnegie Institution of Washington, Chile ⁶CIERA - Northwestern University, USA

E-mail: marco.berton@utu.fi

Narrow-line Seyfert 1 galaxies (NLS1s) are a class of active galactic nuclei (AGN) known for their intriguing physical properties. Characterized by low mass black holes (typically below 10^8 M_{\odot}) and high Eddington ratios, they are usually believed to be younger counterparts of classical Seyfert 1 galaxies. The definition of NLS1s is based exclusively on the properties of their emission lines. In particular, the full width at half maximum of H β must be lower than 2000 km s⁻¹, and the flux ratio $[O III]/H\beta < 3$. Furthermore, Fe II multiplets are often, but not always, present. Another striking characteristic is that their permitted line profile, in particular that of $H\beta$, is well described by a Lorentzian function. However, this is not always the case since in a minority of NLS1s the H β line has a Gaussian profile instead. Does this disparity within the NLS1 class correspond to a physical difference between the sources? A preliminary investigation carried out on the largest to date sample of NLS1s from the SDSS suggests that the different line profiles reflect into all of the main physical properties of NLS1s. Black hole mass, Eddington ratio, Fe II strength, [O III] luminosity, and broad-line region geometry seem all to follow different distributions in the Lorentzian and Gaussian samples. In my talk I will present these new interesting results, and put it into the context of our general understanding of this fascinating class of AGN.

THE PHYSICS OF IONIZED GAS IN AGN: TESTING PREDICTIONS FROM FIRST PRINCIPLES

S. Bianchi

University of Roma Tre, Via della Vasca Navale 84, Rome, Italy E-mail: bianchi@fis.uniroma3.it

The presence of ionized gas in Active Galactic Nuclei is revealed by the observed emission lines, which imply a wide range of ionization states, densities, geometries and kinematics. Dense, fast gas occurs on sub-pc scales (Broad Line Region), while slow tenuous gas appears at scales from pc to kpc (Narrow Line Region). Despite this varied phenomenology, very clear predictions can be derived from first principles, and directly compared to the observations.

SUPERSOFT Be BINARIES IN THE MAGELLANIC CLOUDS

S. Ciroi¹, V. Cracco¹, M. Orio^{2,3}, J. Gallagher³, R. Kotulla³ and E. Romero-Colmenero⁴

¹Department of Physics and Astronomy, Padova University, Vicolo Osservatorio 3, 35122 Padova, Italy

²INAF - Astronomical Observatory Padova, Vicolo dell'Osservatorio 5, 35122 Padova, Italy

³Department of Astronomy, University of Wisconsin 475 N. Charter Str. Madison, WI 53706 ⁴South African Astronomical Observatory/Southern African Large Telescope. P.O. Box 9, Observatory, 7935, South Africa

E-mail: stefano.ciroi@unipd.it

Supersoft X-ray sources (SSSs) are well known since several decades. The vast majority of the well studied ones are associated with in-shell hydrogen burning white dwarfs. Nevertheless many SSSs are not yet well understood and some of them are likely to be close binary systems, where the primary is a hot giant star with an excretion disk (Be) and the secondary is a white dwarf, a neutron star or even a black hole. Because of their large intrinsic luminosity, spanning from $L_{\rm SX} \sim 10^{40}~{\rm erg~s^{-1}}$ for a very short period down to $\sim 10^{34}~{\rm erg~s^{-1}}$ when the white dwarf is cooling, these sources can be observed also in external galaxies, like for example the Magellanic Clouds. Here we present recently published results about four supersoft Be binaries (Cracco et al. 2018), three of them detected in the SMC and one in the LMC: XMMU J010147.5-715550, SUZAKU J0105-72, MAXI J0158-744, and XMMU J052016.0-692505. They were spectroscopically observed at the Southern African Large Telescope (SALT) in low resolution mode (RSS spectrograph) and high resolution mode (HRS spectrograph). With the aim to derive some parameters of these binary systems from the variation of their double peaked emission line profiles, we decided to monitor with HRS two of the four sources (XMMU J01 and XMMU J05) that seemed more promising on the basis of the first observations. We present here the results of the preliminary analysis. The monitoring of the other two sources was recently proposed to SALT and we expect to receive new data since next summer when both the Magellanic Clouds become visible again.

MODELLING BROAD EMISSION LINES IN ACTIVE GALACTIC NUCLEI

B. Czerny

Center for Theoretical Physics, Al. Lotnikow 32/46, 02-668 Warszawa, Poland E-mail: bcz@cft.edu.pl

Broad Emission Lines are the most characteristic features of Active Galaxies, but the mechanism of creating a medium able to emit these intense lines is not quite clear. Observations clearly indicate that the motion of the material is predominantly Kepelrian, with tracses of inflow and outflow, but this still does not point out whether the lines partially come from the disk surface, or exclusively from the circumnuclear material, and whether this material originates from the disk as a wind, or comes, at least partially, from outside. I review the basic scenarios for the formation of the Broad Line Region, and the recent progress in modelling the physical conditions in the emitting medium.

Invited Lecture

EMISSION LINE VARIABILITY IN THE AGN STORM DATASET

G. De Rosa, G. A. Kriss, B. M. Peterson, M. R. Goad, K. Horne, K. T. Korista and the AGN STORM collaboration

> Science Telescope Space Institute, 3700 San Martin Drive, Baltimore, MD-21218, USA E-mail: qderosa@stsci.edu

The AGN Space Telescope and Optical Reverberation Mapping program (AGN STORM) was the first reverberation mapping (RM) study designed to simultaneously probe the kinematics of all the strong UV and optical line-emitting regions in a local AGN. The AGN STORM campaign targeted the Sevfert I galaxy NGC 5548, and was built around a large HST-COS program that executed in 2014. The campaign was supported by intensive monitoring using Swift, and by ground-based spectroscopic and photometric observations. In this talk I will review what we have learned from line variability in this unprecedented campaign, while emphasizing puzzling and unexpected results that challenge our current understanding of the AGN structure.

AUTOIONIZATION WIDTHS OF COLD RYDBERG ATOMIC COMPLEXES

M. S. Dimitrijević^{1,2}, V. A. Srećković³, A. Abo Zalam⁴, K. Miculis⁵, N. N. Bezuglov⁴ and A. N. Klyucharev⁴

¹Astronomical Observatory, Volgina 7, 11060 Belgrade, Serbia ²Sorbonne Université, Observatoire de Paris, Université PSL, CNRS, LERMA, F-92190 Meudon. France

³Institute of Physics Belgrade, University of Belgrade, Pregrevica 118, 11080 Serbia ⁴Saint Petersburg State University, St. Petersburg 199034 Russia ⁵Moscow State Engineering Physics Institute, Kashirskoe shosse 31, Moscow 115409, Russia

 $E-mail:\ mdimitrijevic@aob.rs,\ vlada@ipb.ac.rs,zalam@mail.ru,\ bezuglov50@mail.ru,\\ anklyuch@gmail.com$

Autoionization processes in Rydberg collisional complexes were considered in work Gnedin et al. (2009). It showed the important role of the development of the dynamic chaos regime for various ionization phenomena occurred in cold astrophysical environments. As a continuation of those studies, our paper presents novel original results related to the following problems: (i) Analysis of the nontrivial temporal dynamics of the angular momentum L(t) of a Rydberg atom in external electromagnetic fields along with the influence of that dynamic on the ionization efficiency; (ii) The fluorescence spectrum of a Rydberg atom which it emits upon its diffusion ionization stimulated by an external microwave radiation; (iii) Analysis of autoionization widths Γ_N of quasi-molecules formed by two cold Rydberg atoms in different quantum states (N) and subject to the long-range dipole-dipole interaction.

We have obtained new data to control the rate constants of ionization phenomena in cold environments under the presence of both external and internal atomic electromagnetic fields. Using the example of Rydberg alkali metal atoms, it has been demonstrated the possibility of a substantial increase (by orders of magnitude - see Figure 1) of the rates Γ_N of the charged particles formation in cold media due to an optimal selection of quantum numbers $N = (n_d l_d, n_i l_i)$ of two Rydberg atoms participating in the Penning ionization process $A^{**}(n_d l_d) + A^{**}(n_i l_i) \to A^{**}(n'_d l'_d) + A^+ + e^-$ at the internuclear distance R.

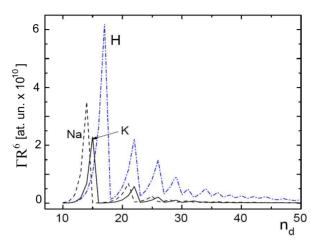


Figure 1: Reduced Penning autoionization widths $R^6\Gamma_N$ for s-s $(l_i=l_d=0)$ pairs of Na, K and H atoms as functions of the principal quantum number n_d with the fixed $n_i = 50$ quantum number of the ionizing atom.

References

Gnedin, Yu. N., Mihajlov, A. A. et al.: 2009, New Astron. Rev., 53, 329 (see also Mihajlov, A. A., Ignjatović, L. M., Srećković, V. A., Dimitrijević, M. S.: 2011, Astrophys. J., Suppl. Ser., 2, 193).

Invited Lecture

STUDY ENVIRONMENTAL DEPENDENCE OF GALAXY PROPERTIES

S. N. Dodonov and A. A. Grokhovskaya

Special Astrophysical Observatory, Nizhnij Arkhyz, Russia E-mail: dodo@sao.ru, grohovskaya.a@gmail.com

We study the clustering of galaxies as function of redshift in the range 0. < z < 0.8using data from observations on 1-m Schmidt Telescope of Byurakan Astrophysical Observatory (Armenia) in 16 medium band (FWHM ~ 250 Å) and 5 broad band (SDSS u,g.r,i,z) filters. The data used in this work homogeneously cover 2.23 sq. deg with accurate photometric redshifts $\sigma z = 0.005(1+z)$ for all types of galaxies and $\sigma z = 0.002(1+z)$ for early type galaxies, down to $R_{AB} < 23$. We reconstructed three-dimensional large scale distribution using early type galaxies as born structural elements and build density distribution for all galaxies. We select groups and clusters of galaxies with adaptive kernel as density peaks above twice of the mean density and with Voronoi tessellatation as density peaks above twice the mean density in each redshift with more than of eight same connected cells. The reconstructed overdensity field of the galaxies consists of cluster-like patterns surrounded by void-like regions, extending up to $z \sim 0.8$. Some of these structures are very large, spanning the \sim $50h^{-1}$ Mpc transverse direction of the field and extending up to $\Delta z \sim 0.05$ in redshift. We begin to study the dependence of star formation properties and morphology on the environments of the galaxies in this field. Results of this investigation and comparison with results from COSMOS and ALHAMBRA surveys are presented in this report.

SIGNATURES OF CLOSE BINARIES OF SUPERMASSIVE BLACK HOLES FROM REVERBERATION

P. Du, J-M. Wang, Y-Y. Songsheng, M. Xiao and Y-R. Li

Institute of High Energy Physics, Chinese Academy of Sciences, 19B Yuquan Road, Shijingshan District, Beijing 100049, China E-mail: wangjm@mail.ihep.ac.cn

MAHA campaign focus on Monitoring AGNs with $H\beta$ Asymmetry (MAHA) since 2016. I will carry out the latest results of our long-term campaign of reverberation mapping of MAHA campaign, which show promising signatures of close binaries of supermassive black holes from about 30 targets.

Invited Lecture

BELGRADE NODES OF VAMDC: DATABASES FOR ATOMIC AND MOLECULAR COLLISIONAL AND RADIATIVE PROCESSES NEEDED FOR SPECTROSCOPY

D. Jevremović¹, V. A. Srećković², B. P. Marinković², V. Vujčić¹, N. Uskoković² and S. Ivanović²

¹Astronomical Observatory, Volgina 7, 11060 Belgrade, Serbia ²Institute of Physics Belgrade, Pregrevica 118, 11080 Belgrade, Serbia E-mail: darko@aob.rs

Spectroscopy has been crucial for understanding astrophysical phenomena. The interpretation of line spectra with radiative transfer calculations usually requires two kinds of atomic input data such as spectroscopic data (energy levels, statistical weights, transition probabilities, etc.) and collisional data. The major advance in the data access in the last decade is an advent of Virtual Atomic and Molecular Data Center (VAMDC). In this contribution we present a report on two atomic/molecular databases for collisional and radiative processes, BEAMDB and MolD, which are web services at the Serbian Virtual Observatory (SerVO) and nodes within the Virtual Atomic and Molecular Data Center (VAMDC). Within the BEAMDB there are mainly electron scattering cross section data, but having in mind the importance of spectroscopic data obtained by particle collisions, we also provide a number of electron energy loss spectra and threshold electron spectra. Electron loss spectroscopy with its complementarity to the photon absorption data, provides valuable information on the optically forbidden atomic and molecular transitions. The MolD database contains photodissociation cross sections for the individual rovibrational states of the diatomic molecular ions as well as corresponding data on molecular species and molecular state characterizations (rovibrational energy states, etc.). These cross sections can be used for further applications, e.g., obtaining rate coefficients for non-local thermal equilibrium models of early universe chemistry, models of the solar atmosphere, atmospheres of white dwarfs, etc. Also, in this contribution we summarize challenges of atomic/molecular databases and share our experiences.

POSSIBLE OBSERVATIONAL SIGNATURES OF SUPERMASSIVE BLACK HOLE BINARIES IN THEIR Fe K\(\alpha\) LINE PROFILES

P. Jovanović¹, V. Borka Jovanović², D. Borka² and L. Č. Popović¹

¹Astronomical Observatory, Volgina 7, P.O. Box 74, 11060 Belgrade, Serbia ²Atomic Physics Laboratory (040), Vinča Institute of Nuclear Sciences, University of Belgrade, P.O. Box 522, 11001 Belgrade, Serbia

E-mail: pjovanovic@aob.rs, vborka@vinca.rs, dusborka@vinca.rs, lpopovic@aob.rs

In order to study the potential observational signatures of supermassive black hole binaries (SMBHBs) in the Fe K α line profiles emitted from the relativistic accretion disks around their components, here we simulated such profiles and compared them with those emitted from the accretion disks around single supermassive black holes (SMBHs). We considered two cases of the SMBHBs: a case when the secondary SMBH is embedded in the accretion disk around the primary, causing an empty gap in the disk, and a case with clearly separated components, where the accretion disks around both primary and secondary give a significant contribution to the composite Fe K α line emission of a such SMBHB. For this purpose, we simulated these Fe K α line profiles using ray tracing method in Kerr metric. The obtained results showed that both cases of SMBHBs can leave imprints in the form of ripples in the cores of the emitted Fe K α line profiles. However, in the case of the composite line profiles emitted from two accretion disks, these ripples could have much higher amplitudes and strongly depend on orbital phase of the system, while in the case with empty gap in the disk around primary, the corresponding ripples mostly have lower amplitudes and do not vary significantly with orbital phase. The spectral resolution of the nowadays X-ray detectors, such as those onboard XMM-Newton, Chandra and Suzaku satellites is still not sufficient to detect and study in details these ripple effects in the observed Fe K α line profiles from the SMBHBs. However, taking into account that the next generation of X-ray observatories (like Advanced Telescope for High Energy Astrophysics - ATHENA) will provide around 100 times higher spectral resolution, it will be possible to detect such signatures in the line profiles from the observed SMBHBs, and to use them as a tool for studying the properties of these objects.

SPECTRAL LINES ISSUES OF HYDROGEN AND IMPURITY EMITTERS IN FUSION PLASMAS

M. Koubiti

Aix-Marseille Univ, CNRS, PIIM, F-13397 Marseille, France E-mail: mohammed.koubiti@univ-amu.fr

Plasmas generated in magnetic fusion devices have relatively low electron densities, typically in the range $10^{13} - 10^{14}$ cm⁻³, exceeding even 10^{15} cm⁻³ in the divertor region under detachment conditions. Their electron temperature covers a wide range extending from few keV in the confined core to about 1 eV in the peripheral regions. The presence of intrinsic as well as injected impurities in addition to the main hydrogen isotope species offers many situations allowing the study of various cases of emission line spectra. Emission lines may be subject to various broadening processes like the Stark effect due to the interaction of the emitter with the plasma charged particles, the Doppler effect as well as the Zeeman effect due to the presence of the magnetic field. The dominant broadening mechanisms depend on the emitter species, the considered line, the magnetic field strength (hence the location of the emission zone), as well as the plasma parameters. We propose here to present a review on the various spectroscopic techniques based on line emission spectra that are used to diagnose magnetic fusion plasmas, their limitations and a reflection on the possible improvements. The similarities with close situations of astrophysical interests will be discussed.

Book of Abstracts, Eds. D. Ilić, E. Stambulchik, A. Kovačević and L. Č. Popović Faculty of Mathematics, University of Belgrade, 2019

Invited Lecture

POLARISATION OF AURORAL LINE EMISSIONS ON EARTH: A REVIEW

H. Lamy¹, M. Barthélemy², J. Lilensten² and G. Cessateur¹

¹Royal Belgian Institute for Space Aeronomy, Avenue Circulaire 3, 1180 Brussels

²Université Grenoble Alpes, CNRS, IPAG, 38000 Grenoble, France

E-mail: herve.lamy@aeronomie.be

In the last 10 years, a lot of efforts have been devoted to measure and model the polarization of the auroral red emission line at 630 nm. This polarization arises due to impact of thermospheric oxygen atoms with magnetospheric precipitating electrons collimated along the geomagnetic field lines and is due to an imbalance between unresolved Zeeman sublevels (Bommier et al., 2011). The theoretical level of polarization can reach $\sim 17\%$ but measurements with a steerable photo-polarimeter (SPP) show that the red line emission is polarized only at a level of a few percent (e.g. Lilensten et al., 2008, Barthlemy et al., 2011). The reason is most probably that the polarization is diluted by many competing production mechanisms of the red emission line that are mostly isotropic and therefore do not produce polarization. Also the distribution of pitch-angle of precipitating electrons obviously plays a role as well. In Lilensten et al. (2015), a theory was developed to combine the electron impact theory of Bommier et al. (2011) and an electron transport code called transsolo. This theory enables to compute the distribution of the Degree of Linear Polarisation (DoLP) as a function of height if the flux of precipitating electrons is provided as input as function of the energy and pitch-angle.

The next logical step is then to check whether other auroral emission lines could also be polarized by impact with precipitating electrons. The most intense auroral emission line, the green line at 577.7 nm, cannot be polarized by electron impact because the upper state of the transition has a total kinetic moment J=0 and therefore has no Zeeman sublevels. Therefore the most promising candidate to display polarization is the third most intense auroral emission line which is the blue line at 427.8 nm and is due to N2+ 1NG. This line/band is created by electron impact only. In order to continue investigating this field, BIRA-IASB (Royal Belgian Institute for Space Aeronomy) and University of Grenoble have partnered to build a spectropolarimeter able to measure the polarization of the full auroral spectrum between 400 and 700 nm. Results for the blue line obtained with this instrument during campaigns carried out in Skibotn, Norway, will be presented. Due to limitations with the experimental concept, very long integration times were needed to obtain adequate S/N ratios. Plans to improve this instrument will be discussed.

Finally, the theory of the red auroral emission line indicates that the Angle of Linear Polarisation (AoLP) should be more or less aligned with the local geomagnetic field.

Book of Abstracts, Eds. D. Ilić, E. Stambulchik, A. Kovačević and L. Č. Popović Faculty of Mathematics, University of Belgrade, 2019

This would then open the possibility to map for the first time how geomagnetic field lines become twisted when strong geomagnetic storms or substorms occur. We will present an attempt to do that, made by the University of Leiden in collaboration with BIRA-IASB, by building a prototype of an imaging polarimeter using 2 commercial cameras equipped with fixed polarizers tilted at 0 and 90 degrees and using RGB images to estimate the polarisation of respectively the 630.0, 557.7 and 427.8 nm emissions.

References

- Bommier, V., Sahal-Bréchot, S., Dubau, J. and Cornille, M.: 2011, Solar Polarization 6, 437, 73.
- Barthelemy, M., Lystrup, M. B., Menager, H., Miller, S. and Lilensten, J.: 2011, Astron. Astrophys., 530, A139.
- Lilensten, J., Moen, J., Barthélemy, M. et al.: 2008, Geophys. Res. Lett., 35, L08804.
 Lilensten, J., Bommier, V., Barthélemy, M. et al.: 2015, Journal of Space Weather and Space Climate, 5, A26.

ABS- AND EM-LINE PROFILES OF DLA SELECTED GALAXIES: THE SIGNATURE OF DARK MATTER HALO PROFILES

P. Møller

European Southern Observatory, Headquarters, Karl-Schwarzschildstrasse 2, D-85748 Garching, Germany

E-mail: pmoller@eso.org

Damped Lyman- α Absorbers (DLAs) are absorbing clouds with high HI column density and are typically observed at redshifts z > 1.8 (the atmospheric cut-off for $Lv\alpha$). DLAs have been known for almost half a century, and they have been (and still are) our most important tool to study the build-up of metallicity from the highest redshifts to now. It was always assumed that DLAs were associated to galaxies in some way, but the task of finding those galaxies was extremely challenging. The newest generation of instrumentation on the ESO-VLT, as well as ALMA, has changed this and within the past decade we have finally been able to identify samples of DLA host galaxies, thus providing both emission line spectra of the galaxies and absorption line spectra through their Circum Galactic Medium. The DLA host galaxies follow scaling relations akin to those known locally, allowing us to study the evolution of those scaling relations from redshifts 5-6 to the present.

In this talk I will review the state of the field, with special emphasis on scaling relations related to the line-profiles of the DLA hosts seen in both absorption and emission.

Invited Lecture

LABORATORY HYDROGEN LASER-PLASMA AND WHITE-DWARF STARS LINE SHAPES

C. Parigger

Physics and Astronomy Department, University of Tennessee, University of Tennessee Space Institute, Center for Laser Applications, Tullahoma, TN 37388, USA

E-mail: cparigge@tennessee.edu

Experimental studies of laser-induced plasma in nominal laboratory settings are instrumental for the interpretation of radiation from astrophysical objects. White dwarf (WD) stars reveal a variety of line shapes that are usually measured in absorption. Typical time-resolved laser-plasma investigations show emission profiles that are subsequently correlated with astrophysical records. For the hydrogen beta line, $H\beta$, of the Balmer series, line width, peak separation, and central dip-shift are indicators of electron density. Of particular interest is $H\beta$ in characterization of WD's with temperature of the order of 30 kK, viz. Sirius B (α CMa B) accompanying the brightest star Sirius A as seen from Earth. However, instead of hydrogen absorption spectra, molecular carbon Swan spectra are recorded for cooler WD's at a temperature of the order of 8 kK, viz. Procyon B (α CMi B), companion of the 5th brightest star Procyon A. In the laboratory, hydrogen alpha emission spectra are also of interest, including determination of temperature using the line-to-continuum ratio. The mass of WD stars is typically of the order of the mass of the Sun (M_{\odot}) , but the WD radius is about the size of the Earth, or 1/100 times that of the Sun $(0.01 R_{\odot})$. Of interest are as well gravitational WD redshifts, especially comparisons with measured transient laser-plasma redshifts and correlation of astrophysical and of laboratory spectra. Current and future research aspects include modeling of WD atmospheres for explanation of the very details of the astrophysical line shapes.

THE RESONANCE LINES OF SODIUM AND POTASSIUM IN BROWN DWARF SPECTRA

G. Peach¹, S. Yurchenko¹, K. Chubb², I. Baraffe³, M. Phillips³ and P. Tremblin⁴

¹Department of Physics and Astronomy, University College London WC1E 6BT, UK ²SRON, Netherlands Institute for Space Research ³ Department of Physics and Astronomy, University of Exeter, UK ⁴Maison de la Simulation CEA Saclay, Paris

E-mail: g.peach@ucl.ac.uk, s.yurchenko@ucl.ac.uk, katy@sron.nl, Baraffe@exeter.ac.uk, mp537@exeter.ac.uk, pascal.tremblin@cea.fr

The cool atmospheres of brown dwarfs are characterised by the formation of molecules and condensates. The highly wavelength dependent opacity of abundant molecules such as water, methane and ammonia dominate the infrared spectra of these substellar objects, while at shorter wavelengths the spectrum is shaped by the neutral alkali metals as more refractory elements are sequestered in condensate species. In particular the sodium and potassium resonance doublets, centered at 0.59 and 0.77 μ m respectively, play a unique role in shaping the spectrum between 0.4-1.0 μ m as the high atmospheric densities of H₂ (<10²¹ cm⁻³) and He collisionally broaden these lines up to $\pm 3000 \text{ cm}^{-3}$ from the line centre. Using our state-of-the-art 1D radiativeconvective equilibrium model ATMO, we are developing a grid of model substellar atmospheres and investigating the impact of Na and K line shapes on predicted brown dwarf spectra. We find that there are large differences between published line shape calculations and this can affect the predicted spectra. Most notably these uncertainties occur in the near-infrared due to the extent of the redwing of the K resonance lines.

New calculations of the alkali line shapes are in progress and will be presented at the conference.

Invited Lecture

SPECTRAL LINES AND SUPERMASSIVE BLACK HOLE MASS MEASUREMENTS

L. Č. Popović

Astronomical Observatory, Volqina 7, 11060 Belgrade 38, Serbia E-mail: lpopovic@aob.rs

Supermassive black holes (SMBHs) are supposed to be in the center of galaxies and it seems that they play an important role in their evolution. Therefore investigation of SMBH characteristics and their influence on the host galaxy structure is one of the significant goal in astrophysics today. One of the most important parameters of SMBHs is their mass. The mass measurements of SMBHs are very complex task. Between several methods for SMBH mass measurements, several of them use the spectral lines, which indicate the motion of the emitting/absorbing material around a SMBH. Mostly there is assumption of virialization of line emitting gas in the region close to SMBHs that is used for mass determination. In this talk we will give an overview of methods for the SMBH mass measurements using emission spectral lines. First we will discuss reverberation method, after that the methods which use different lines from single epoch observations, and at the end a new method which uses polarization across the broad lines.

MODELING OF HYDROGEN BALMER LINES FOR THE DIAGNOSTIC OF MAGNETIC WHITE DWARF ATMOSPHERES

J. Rosato, I. Hannachi and R. Stamm

Aix-Marseille Université, CNRS, PIIM, UMR 7345, Centre de St-Jérôme, Case 232, F-13397 Marseille Cedex 20, France

Studies of white dwarf atmospheres have shown that the majority of white dwarfs have an atmosphere of pure hydrogen as a result of gravitational setting, which removes helium and heavier elements from the atmosphere and moves them towards inner layers [1,2]. These atmospheres can be considered as hydrogen plasmas, which are similar to some created in laboratory. Such white dwarfs are classified as of DA type due to the strong hydrogen absorption lines they present. The electron density in a white dwarf atmosphere is high enough (up to 10^{17} cm⁻³, and higher) so that the line shapes are dominated by Stark broadening and, hence, can serve as a probe for the electron density. In this work, we address the broadening of the first lines in the Balmer series. A selection of problems related to the modeling of spectra is considered. At the atomic level, a proper description of a line shape requires the microfield evolution be accounted for during the time of interest of the transition under consideration (ion dynamics issue). On the other hand, the lines presenting a structure such as $H\beta$ can exhibit an asymmetry due to presence of multipolar interactions, which is significant at high density regimes and must be retained in calculations [3]. Some observed white dwarf spectra also exhibit lines with a Zeeman triplet structure caused by the presence of strong magnetic fields [4,5]. We give a review of these problems and present new spectra calculations. Spectra observed in dedicated laboratory experiments [6,7] will also be discussed.

References

- [1] Fontaine, G. and Michaud, G.: 1979, Astrophys. J., 231, 826.
- [2] Rohrmann, R. D.: 2001, Mon. Not. R. Astron. Soc., 323, 699.
- [3] Gomez, T. A. et al.: 2016, Phys. Rev. A, 94, 022501.
- [4] Küluebi, B. et al.: 2009, Astron. Astrophys., **506**, 1341.
- [5] Kepler, S. O. et al.: 2013, Mon. Not. R. Astron. Soc., 429, 2934.
- [6] Falcon, R. E. et al.: 2015, Astrophys. J., 806, 214.
- [7] Parigger, Ch. G. et al.: 2018, Atoms, 6, 36.

CURRENT AND FUTURE DEVELOPMENT OF THE PHOTOIONIZATION CODE CLOUDY

P. A. M. van Hoof¹, M. Chatzikos², F. Guzmán², R. J. R. Williams³ and G. J. Ferland²

¹Royal Observatory of Belgium, Brussels, Belgium ²Dept. of Chemistry & Physics, University of Kentucky, Lexington, USA ³AWE plc, Aldermaston, United Kingdom

E-mail: p.vanhoof@oma.be

The interstellar medium (ISM) plays a crucial role in the cycle of matter in every galaxy. In the big bang only hydrogen and helium were created, out of which the first galaxies and stars were formed. In these stars heavier elements were synthesized which were eventually ejected into the ISM at the end of their evolution. This enriched gas then formed molecular clouds and the next generation of stars. These stars could then synthesize additional heavy elements, eventually enabling the creation of planets and life.

The gas and dust that is present in the ISM is usually very far removed from (local) thermodynamic equilibrium, and is some cases may also not be in a steady-state equilibrium with its surroundings. The material in the ISM can be heated by stellar light, but also by shocks, radioactive decay, and cosmic rays. As a result the physics of this material is complex and you need a sophisticated numerical code to model the spectrum emitted by this gas.

For this purpose the open-source photoionization code Cloudy has been available for several decades. It models the physical state of the gas and predicts the spectrum emitted by that gas. It is the only code that can make a self-consistent model of a photoionized region and the neutral and molecular regions beyond the ionization front. Such a code needs a vast amount of atomic and molecular data. Cloudy is continually being developed to improve the treatment of the microphysical processes and the database of fundamental data that it uses. In recent years we have been focusing on improving our predictions at high densities. In my lecture I will discuss the difficulties that exist when modeling high-density gas and how we are developing the code to tackle these issues. I will also discuss the experimental mode in Cloudy to model gas that is not in steady-state equilibrium. Finally I will discuss some aspects of the long-term development of the code.

OBSERVATIONAL TESTS OF GENERAL RELATIVITY AND ALTERNATIVE THEORIES OF GRAVITY WITH GALACTIC CENTER OBSERVATIONS USING CURRENT AND FUTURE LARGE OBSERVATIONAL FACILITIES


A. Zakharov

Institute of Theoretical and Experimental Physics, Moscow, Russia E-mail: zakharov@itep.ru

Now there are two basic observational techniques to investigate a gravitational potential at the Galactic Center to prove a presence of a supermassive black hole, namely, (a) monitoring the orbits of bright stars near the Galactic Center with the largest telescopes; (b) measuring the size and shape of shadows around black hole giving an alternative possibility to evaluate black hole parameters with the Event Horizon Telescope. We discuss opportunities to test gravity theories with observations of bright stars at the Galactic Center. Recently, the joint LIGO - Virgo team not only discovered gravitational waves and binary black holes but also found an upper limit on graviton mass $m_q < 1.2 \times 10^{-22}$ eV (Abbott et al. 2016). We show that an analysis of bright star trajectories could constrain graviton mass with a comparable accuracy. We discuss opportunities to improve current estimates of graviton mass significantly with subsequent observations of Keck, VLT, GRAVITY, E-ELT and TMT and to reach a graviton mass estimate as low as $m_a < 5 \times 10^{-23}$ eV (Zakharov et al. 2018). We discuss recent GRAVITY results about gravitational redshift for S2 star near the pericenter passage. These results confirmed GR predictions for the Galactic Center. Therefore, such an analysis gives an opportunity to treat observations of bright stars near the Galactic Center as a useful tool to obtain constraints on the fundamental gravity law. We showed that in the future graviton mass estimates obtained with analysis of trajectories of bright stars would be better than current LIGO bounds on the value, therefore, based on a potential reconstruction at the Galactic Center we obtain bounds on a graviton mass and these bounds are comparable with LIGO constraints. Similarly, we could constrain a tidal charge for the black hole (Zakharov, 2018). Analyzing size of shadows around the supermassive black hole at the Galactic Center (or/and in the center of M87) observing with the Event Horizon Telescope one could constrain parameters of different alternative theories of gravity as well (Zakharov, 2019).

References

- [1] Abbott, B. P. et al.: 2016, PhRvL, 116, id.061102
- [2] Zakharov, A. F., Jovanović, P., Borka, D. and Borka Jovanović, V.: 2018, JCAP, **04**, 050.
- [3] Zakharov, A. F.: 2018, Eur. Phys. J., C 78, 689.
- [4] Zakharov, A. F.: arXiv:1901.08343 [gr-qc].



ON THE STARK BROADENING OF SOME Cr II SPECTRAL LINES IN PLASMA

A. Almodlej¹, N. Alwadie^{1,2}, N. Ben Nessib^{1,3} and M. S. Dimitrijević^{4,5}

¹Department of Physics and Astronomy, College of Sciences, King Saud University, Saudi Arabia

² Department of Physics, College of Sciences, King Khalid University, Saudi Arabia
 ³ GRePAA, INSAT, Centre Urbain Nord, University of Carthage, Tunis, Tunisia
 ⁴ Astronomical Observatory, Volgina 7, 11060 Belgrade 38, Serbia
 ⁵ Sorbonne Université, Observatoire de Paris, Université PSL, CNRS, LERMA,

³ Sorbonne Université, Observatoire de Paris, Université PSL, CNRS, LERMA, F-92190 Meudon, France

 $\label{lem:condition} \begin{tabular}{ll} E-mail: a mod lej@ksu.edu.sa, & Nalwadee@kku.edu.sa, & nbennessib@ksu.edu.sa, \\ & mdimitrijevic@aob.rs \end{tabular}$

New electron-impact line widths for some Cr II multiplets have been calculated within the modified semiempirical (MSE) approach. Needed energy levels and radial integrals are calculated by different methods. The Stark widths are obtained as a function of temperature, for perturber density of $10^{17} \, \mathrm{cm}^{-3}$ and have been compared with recent experimental, approximate formula of Cowley and semiclassical perturbation (SCP) approach results.

The obtained data will be included in the STARK-B database, which is part of the Virtual Atomic and Molecular Data Center VAMDC.

ATOMIC STRUCTURE OF THE CARBON LIKE ION Ca XV

N. Alwadie^{1,2}, A. Almodlej¹, N. Ben Nessib^{1,3} and M. S. Dimitrijević^{4,5}

¹Department of Physics and Astronomy, College of Sciences, King Saud University, Saudi Arabia

²Department of Physics, College of Sciences, King Khalid University, Saudi Arabia ³ GRePAA, INSAT, Centre Urbain Nord, University of Carthage, Tunis, Tunisia ⁴Astronomical Observatory, Volgina 7, 11060 Belgrade 38, Serbia ⁵Sorbonne Université, Observatoire de Paris, Université PSL, CNRS, LERMA.

E-mail: Nalwadee@kku.edu.sa, amodlei@ksu.edu.sa, nbennessib@ksu.edu.sa. mdimitrijevic@aob.rs

F-92190 Meudon, France

Energy levels, oscillator strengths and transition probabilities for the multicharged carbon like Ca XV ion have been calculated using the pseudo-relativistic Hartree-Fock (HFR) approach using the new Cowan atomic structure code 2018. Results have been compared with NIST datdabase and other calculated data.

Faculty of Mathematics, University of Belgrade, 2019

Progress Report

TIME SCALE VARIATIONS OF C IV AND Si IV P-CYGNI PROFILES IN THE UV SPECTRUM OF THE O-STAR HD 93521

A. Antoniou¹, D. Stathopoulos^{1,2}, E. Danezis¹, E. Lyratzi^{1,2} and D. Tzimeas¹

¹National and Kapodistrian University of Athens, Faculty of Physics, Department of Astrophysics, Astronomy and Mechanics, Panepistimioupoli, Zographou 157 84, Athens, Greece ²Eugenides Foundation, 387 Syngrou Av., 175 64, Athens, Greece E-mail: ananton@phys.uoa.gr, dstatho@phys.uoa.gr, edanezis@phys.uoa.gr, elyratzi@phys.uoa.gr, dtzimeas@phys.uoa.gr

In this paper we study the UV C IV and Si IV P-Cygni profiles of the O-star HD 93521 in four different periods spanning a time interval of 16 years. Using GR model, we perform multicomponent fits to C IV and Si IV P-Cygni profiles, and we analyze both emission and absorption spectral lines to the individual components they consist of. We therefore resolve and study independently (a) the emission from the adjacent absorption and (b) the different components that compose both the emission and absorption profiles. By measuring the radial velocities, FWHMs, optical depths (at lines centers) and column densities of each individual emission and absorption component we probe the physical conditions, kinematics and time variability of each individual emitting/absorbing cloud in the line of sight. Finally, we examine the variability of the ratios of the column densities between the absorption and emission components that form the P-Cygni profiles. Our main goal is to test the distinction and independence of emission and absorption components indicating that the stellar wind, as in the case of quasar outflows, is not smooth and homogeneous but clumpy, consisting of emitting and absorbing clouds that form the complex P-Cygni profiles. Mutlicomponent fitting of C IV and Si IV P-Cygni profiles is performed using ASTA software built by the Astrophysical Spectroscopy Team of the University of Athens.

POSSIBLE SUPERMASSIVE BINARY BLACK HOLE SIGNATURES IN SOME AGN

E. Bon¹, N. Bon¹, P. Marziani² and V. Ganci²

¹Astronomical Observatory, Volgina 7, 11060 Belgrade 38, Serbia ²Osservatorio Astronomico di Padova (INAF), Padua, Italy E-mail: ebon@aob.rs, nbon@aob.rs, paola.marziani@inaf.it

Supermassive binary black holes (SMBBH) are expected as a final stage of a merging galaxies. Their orbiting in the core of galaxies should be very energetic phenomena, therefore one should expect to trace their signatures in some active galactic nuclei (AGN). By comparing their variability time scales in the observed light curves to expected orbiting time scales for measured black hole masses, in each object, it is possible to identify SMBBH candidates, and examine other the observational effects that could help identifying them in the future.

X-RAY SPECTRAL PROPERTIES OF NARROW-LINE SEYFERT 1 GALAXIES IN THE 6DFGS

S. Chen^{1,2,3}, G. La Mura⁴, M. Berton^{5,6}, E. Congiu⁷, F. Di Mille⁷, S. Ciroi^{2,8}, L. Foschini⁹ and J. H. Fan¹

¹Center for Astrophysics, Guangzhou University, Guangzhou, China ²Department of Physics and Astronomy, University of Padova, Padova, Italy ³ Istituto Nazionale di Fisica Nucleare (INFN), Sezione di Padova, Padova, Italy ⁴LIP - Laboratorio de Instrumentacao e Fisica Experimental de Particulas. Lisboa, Portugal

⁵ Finnish Centre for Astronomy with ESO (FINCA), University of Turku, Finland ⁶ Aalto University Metsahovi Radio Observatory, Kylmala, Finland ⁷Las Campanas Observatory, La Serena, Chile ⁸INAF Osservatorio Astronomico di Padova, Padova, Italy ⁹INAF Osservatorio Astronomico di Brera, Merate, Italy E-mail: sina.chen@phd.unipd.it

Narrow-line Seyfert 1 galaxies (NLS1s) are a peculiar member in the active galactic nuclei (AGN) family. They exhibit a fast variability as expected for the small black hole mass and high accretion rate. In the soft X-ray band, NLS1s show strong soft Xray excesses above the prediction of a single power-law, while in the hard X-ray band, they have steeper intrinsic spectra than BLS1s. Some fraction of NLS1s showing strong spectral variability below 2 keV and evident features around Fe K-shell at 6-8 keV, are classified as complex NLS1s (C-NLS1s), while the others are described as simple NLS1s (S-NLS1s), whose 2-10 keV spectra do not strongly deviate from a single power-law continuum. The difference between simple and complex NLS1s might be related to the X-ray flux state or the presence of the disk wind.

We present a detailed study of 11 NLS1s from the Six-degree Field Galaxy Survey (6dFGS) with the XMM-Newton public data, and fit the X-ray spectra with a uniform analysis. These objects have new optical spectroscopy observations by the Las Campanas Observatory (LCO) in Chile. There are four C-NLS1s and four S-NLS1s. The others seem to be intermediate type objects filled the gap between C-NLS1s and S-NLS1s, which show absorption but variability. Our results support the view that the wind from the inner accretion disk is commonly existing in the NLS1s with high accretion rate. The X-ray spectral complexity and variability in C-NLS1s are due to the cool clumps in the slow wind. On the contrary, the wind in S-NLS1s is fast, the cool clumps and even the low ionization material could be blown away, thereby resulting in the X-ray spectral simplicity.

THE IMPACT OF IMPROVED STARK-BROADENING WIDTHS ON THE MODELLING OF DOUBLE-IONIZED CHROMIUM LINES IN EARLY-TYPE STARS

A. Chougule^{1,2}, N. Przybilla² and M. S. Dimitrijević¹

¹Astronomical Observatory, Volgina 7, 11060 Belgrade 38, Serbia ²Institut fr Astro- und Teilchenphysik, Universitt Innsbruck, Technikerstr. 25/8, A-6020 Innsbruck, Austria

E-mail: Abhishek.Chouqule@student.uibk.ac.at, Norbert.Przybilla@uibk.ac.at, mdimitrijevic@aob.rs

Stellar atmosphere modeling and chemical abundance determinations require the knowledge of spectral line shapes. Spectral lines of chromium in various ionization stages are common in stellar spectra but detailed data on Stark broadening for them is scarce. Recently we reported on the first calculations of Stark widths for several 4s-4p transitions of double-ionized chromium, employing the Modified Semi-Empirical approach (MSE). In this work we present applications of the data to spectrum synthesis of Cr III lines in the ultraviolet region of early-type stars. The ATLAS9 model atmosphere code and the line-formation code SURFACE were used assuming local thermodynamic equilibrium. The impact of adopting the MSE broadening tables instead of approximate Stark broadening coefficients are investigated for a total of 56 Cr III lines visible in HST/STIS spectra of the B3 subgiant star Iota Hercules and the subdwarf B-star Feige 66.

STARK BROADENING DATA FOR SPECTRAL LINES OF RARE-EARTH ELEMENTS: EXAMPLE OF The II. The III and The IV

M. S. Dimitrijević

Astronomical Observatory, Volqina 7, 11060 Belgrade 38, Serbia E-mail: mdimitrijevic@aob.rs

Strak broadening of rare-earth atom and ion spectral lines is of considerable importance in astrophysics due to rare-earth peak of abundance distribution of chemical elements. Consequently, a lot of spectral lines of these elements have been and will be observed in stellar spectra. The data on Stark broadening of rare-earth elements are scarse. It is worth to note that all existing Stark broadening data for lantanides have been determined by the scientists from Belgrade astronomical observatory. I will give an analysis of actual state of art and review the existing theoretical determination of Stark broadening parameters of spectral lines of rare-earth elements Sc, Y, La, Eu, Nb, Yb and Lu in various ionization stages. Also will be presented and discussed actual possibilities for further determination of Stark broadening parameters and discussed plans for further work in this research field. Additionally, I will discuss te actual state of their implementation in STARK-B database.

As an example I will show the existing experimental energy levels for Tb II. Tb III. Tb IV and Tb V and discuss the possibilities to use them for the calculations of Stark broadening parameters. Finally I will show new calculations of Stark widths of Tb II, Tb III and Tb IV using symplified modified semiempirical method (Dimitrijević and Konjević, 1987).

References

Dimitrijević, M. S., Konjević, N.: 1987, A&A, 172, 345.

SIMULATION CALCULATIONS OF HYDROGEN LINES SUBMITTED TO OSCILLATING ELECTRIC FIELDS

I. Hannachi^{1,2}, M. Meireni¹, J. Rosato¹, R. Stamm¹ and Y. Marandet¹

¹PIIM, Aix-Marseille Université-CNRS, centre Saint Jérôme, 13397 Marseille, France ²PRIMALAB, Faculty of Sciences, University of Batna 1, Batna, Algeria

E-mail: ibtissam.hannachi@univ-batna.dz

The effect of oscillating electric field on spectral line shapes has a long history in plasma spectroscopy [1]. Such fields may be generated by an external source, such as a microwave generator or laser radiation, with the aim of diagnosing or heating the plasma. Oscillating electric fields may also be created in the plasma, since the long range of electric and magnetic fields in a plasma favor collective phenomena such as the development of fluctuations and oscillations. A frequently observed phenomenon is the excitation of a wave, which after amplification by an instability will rise above thermal fluctuations and become a propagating wave able to transport energy and information. As an example, Langmuir waves are ubiquitous in many types of laboratory, fusion, and astrophysical plasmas. Their effect on a spectral line shape has been studied since several decades by using approaches based on kinetic theory and retaining the quantum effects of the emitting particle [1]. For all these situations the effects predicted depend on the plasma conditions, and on the ratio W of the wave energy density to the thermal energy density $W = \varepsilon_0 E_L^2 / 4 N_e k_B T$, with T and N_e the hydrogen plasma temperature and density, E_L the magnitude of the wave, k_B the Boltzmann constant, and ε_0 the permittivity of free space. Depending on such plasma parameters, the existing models predict modifications on the line shape, with changes in the widths or the appearance of satellites [1]. Starting with a plane wave having a random phase, we revisit the role of such waves on hydrogen lines by using a computer simulation [2,3] for averaging the emitter dipole autocorrelation function (DAF) over a set of initial phases and values of the oscillating electric field. We look particularly at how these parameters affect the response of the DAF and line shape at the oscillating frequency and its harmonics. By increasing the ratio W, we can explore the transition region from linear to nonlinear effect of single Langmuir waves. In particular, for conditions with W of the order of one or larger, the Langmuir waves couple with ion sound and electromagnetic waves, with the plane wave model being no longer valid, and one enters the wave collapse regime which requires a specific modeling [2,4]. We will present hydrogen Lyman and Balmer DAF and line shape calculations for plasma conditions found in laboratory plasmas, edge fusion plasmas and stellar envelopes.

XII SERBIAN CONFERENCE ON SPECTRAL LINE SHAPES IN ASTROPHYSICS

June 3-7, 2019, Vrdnik, Serbia
Book of Abstracts, Eds. D. Ilić, E. Stambulchik, A. Kovačević and L. Č. Popović Faculty of Mathematics, University of Belgrade, 2019

References

- [1] Lisitsa, V.: 1994, Atoms in plasmas, Springer, Berlin.
- [2] Hannachi, I., Stamm, R., Rosato, J., Marandet, Y.: 2016, EPL, 114, 2300.
- [3] Hannachi, I., Meireni, M., Génésio, P., Rosato, J., Stamm, R., Marandet, Y.: 2017, Atoms, 5,34.
- [4] Hannachi, I., Meireni, M., Rosato, J., Stamm, R., Marandet, Y.: 2018, Contrib. Plasma Phys., 58, 583.

COLLISONAL CONTRIBUTION TO THE SPECTRAL LINE SHAPE IN MAGNETIZED PLASMAS

L. Haouas, K. Touati and M. T. Meftah

LRPPS laboratory Ouargla University, 30000, Algeria E-mail: mewalid@yahoo.com. meftah.tayeb@univ-ouargla.dz

The collisional contribution to the spectral line shape is modified by the presence of the magnetic field, in the case of electron perturbers, the resolution of the stochastic equation is based on the theory of impact of the interaction [1]. In the standard model, the emitter is subjected to a succession of independent collisions carried out by the electrons. The effect of the free electrons is presented by a phenomenological operator of electronic collisions [2], which can be calculated by the method of relaxation. This collision operator $\Phi(v, B)$ must take into account the influence of the magnetic field on the collision: the trajectory of the perturbers is modified in the presence of the magnetic field, as well as the velocity distribution function of the latter. In the standard models of the calculation of the Spectral line shape the influence of the magnetic field on the curvature of the trajectories of the charged particles is neglected, we made a detailed discussion by which we demonstrated, that we presence of magnetic field, this approximation is valid only when one is in the range where the radius of Larmor ω_L is greater than the length of Debye λ_D (laboratory plasmas), for the remaining of the cases, especially at densities Ne<10¹⁴ cm⁻³ and for very strong fields B about 10⁵ G (astrophysical plasmas) the influence of the curvature of the trajectories is not negligible and then you have to take it into account. We have therefore proposed a model of the collision operator in the presence of the magnetic field in order to give a more realistic image of the line profiles. Our collision operator model is proposed in the presence of the magnetic field and includes fine structure in the general case in the absence of any approximations. To validate and close this work, we present our computational results with and without the magnetic field. These calculations will provide a useful reference for testing the numerical development for arbitrary spectral line shape to enable the diagnosis of several plasma parameters, also this study makes it possible to specify the domains of validity of the different theories.

References

- [1] Nguyen-Hoe, Drawin, H. W., Herman, L.: 1967, JQSRT, Vol. 7, 429-474.
- [2] Rosato, J., Marandet, Y., Peiffer, A., Capes, H., Godbert-Mouret, L., Koubiti, M., Stamm, R.: 2014, Contrib. Plasma Phys., 54, 565.

MUSE OBSERVATIONS OF THE MERGING AGN SYSTEM NGC6240

W. Kollatschny¹, M. Ochmann¹ and P. Weilbacher²

¹Institute of Astrophysics, University of Göttingen, Friedrich-Hund-Platz 1, 37077 Göttingen, Germany ²Leibniz-Institut fur Astrophysik Potsdam, An der Sternwarte 16. 14482 Potsdam, Germany

> E-mail: wkollat@astro.physik.uni-goettingen.de, mochmann@astro.physik.uni-goettingen.de

We present 3-D spectroscopic observations of NGC6240 with a spatial resolution of 0.1 arcsec. They were obtained with the MUSE instrument in the Narrow-Field Mode (NFM) and with the four-laser adaptive optics system of ESO's Very Large Telescope. NGC6240 is a merging system containing two active nuclei based on their radio and X-ray observations.

PERIODICITY DETECTION IN THE BROAD LINE AND CONTINUUM LIGHT CURVES OF ACTIVE GALACTIC NUCLEI

A. Kovačević¹, L. Č. Popović^{1,2} and D. Ilić¹

¹Department of Astronomy, Faculty of Mathematics, Univerity of Belgrade, Studentski trg 16, 11000 Belgrade, Serbia ²Astronomical Observatory, Volgina 7, 11060 Belgrade 38, Serbia E-mail: andjelka@matf.bg.ac.rs, lpopovic@aob.bg.ac.rs, dilic@matf.bg.ac.rs

A large number of objects in the Universe, most likely those with accreting processes in the background, can show a pronounced and random variation of brightness. A random nature of the brightness variability hides, and thus makes it difficult to detect possible weak periodic signals. The active galactic nuclei (AGN) are among the most powerful sources of this type, whose periodicity can point on the existence of binary black hole systems, and thus marks a possible origin of the gravitational waves. For that reason, it is needed in modern astrophysics to develop tools for detection of periodic variability in AGN's emission. Here we will present a new method, which we developed for the purpose of finding periodicity in the broad line and continuum light curves of AGN, which can be also used in the case when periodic variability of the AGN brightness is covered by other, aperiodic, variations. We will show the most interesting results, but we will also mention some challenges we face in this area of research.

EXTENDED IONIZED-GAS STRUCTURES IN SEYFERT 2 GALAXY MRK 78

D. V. Kozlova^{1,2}, A. V. Moiseev² and A. A. Smirnova²

¹Faculty of Astronomy, Institute of Natural Sciences and Mathematics, Ural Federal University, 19 Mira street, 620002, Ekaterinburg, Russia ²Special Astrophysical Observatory of the Russian AS, 369167. Nizhnij Arkhyz, Karachaevo-Cherkesia, Russia

E-mail: kozlovadaria@list.ru, moisav@gmail.com, ssmirnova@gmail.com

A detailed study of extended emission-line regions (EELRs) related to AGNs in early-type galaxies is interesting to probe the history of the AGN ionization activity and also to understand the process of the external gas accretion. In this work, we present the observations of the EELR in Mrk 78 obtained at the 6-m Russian telescope. The gas kinematics and ionization state were considered using the long-slit and 3D spectroscopy data to understand the origin of gas structures.

THE MID-INFRARED AND OPTICAL SPECTRAL LINE PARAMETERS FOR NLS1 AND BLS1 OBJECTS

M. Lakićević¹ and L. Č. Popović^{1,2}

¹Astronomical Observatory Belgrade; Volgina 7, 11060 Belgrade, Serbia ²Isaac Newton Institute of Chile, Yuqoslavia Branch

E-mail: mlakicevic@aob.rs

Mid-infrared (MIR) spectra from Spitzer Space Telescope and optical spectra from Sloan Digital Sky Survey (SDSS) are used to derive various spectral line parameters that characterize AGNs, such as the policyclic aromatic hydrocarbons (PAH) strength and the parameters of broad and narrow line region of AGN (BLR and NLR, respectively). The connection of optical and MIR data is significant, although not always present, as MIR radiation comes from the torus and NLR, while optical data are from the BLR and NLR. Some parameters show the different correlations for narrow than for broad line AGNs (NLS1 and BLS1). That complements the known list of peculiarities of NLS1s. Here we discuss some assumptions that could describe observed condition, such as black hole growth and the inclination angle of BLR. This is a further step toward the understanding of geometry of AGNs.

VARIABILITY OF SI IV AND C IV BROAD ABSORPTION AND EMISSION LINES OF WOLF-RAYET STARS, CATACLYSMIC VARIABLES, HOT EMISSION STARS AND QUASARS USING GR MODEL AND ASTA SOFTWARE

E. Lyratzi^{1,2}, D. Stathopoulos^{1,2}, E. Danezis¹, A. Antoniou¹ and D. Tzimeas¹

¹National and Kapodistrian University of Athens, Faculty of Physics, Department of Astrophysics, Astronomy and Mechanics, Panepistimiuopoli, Zographou 157 84, Athens, Greece ²Eugenides Foundation, 387 Syngrou Av., 175 64, Athens, Greece E-mail: elyratzi@phys.uoa.gr, dstatho@phys.uoa.gr, edanezis@phys.uoa.gr, ananton@phys.uoa.gr, dtzimeas@phys.uoa.gr

In this paper using GR model and ASTA software, built by the Astrophysical Spectroscopy Team of the University of Athens, we perform multicomponent fits and analyze the complex emission and absorption lines in the spectra of a BAL Quasar, a Hot Emission Star, a Wolf-Rayet and a Cataclysmic Variable. We are thus able to study the radial velocity, the optical depth, the FWHM and the column density of the components that compose the complex absorption and emission spectral lines. Utilizing two epoch spectra of each object we probe the kinematics, physical conditions and time variability of each individual emission and absorption component that contribute to the formation of P-Cygni profiles, ubiquitous in the UV spectra of these objects. We show that the outflows of the studied objects are far from being smooth and homogeneous but instead are clumpy and unstable. Finally, we present the ability of our model and software to resolve the complex P-Cygni profiles of different types of astronomical objects.

REGULARITIES AND SYSTEMATIC TRENDS ON L11 III STARK WIDTHS

Z. Majlinger¹, M. S. Dimitrijević¹ and V. A. Srećković²

¹Astronomical Observatory, Volqina 7, 11060 Belgrade, Serbia ²Institute of Physics, Pregrevica 118, 11080 Zemun, Belgrade, Serbia E-mail: zlatko.majlinger@gmail.com, mdimitrijevic@aob.rs, vlada@ipb.ac.rs

Regularity and systematic trend analysis has been performed on the Stark widths of 27 Lu III spectral lines calculated elsewhere by modified semiempirical method. Possible correlation of those Stark widths with corresponding effective principal quantum numbers or effective potentials have been also considered and discussed. Results obtained in such a way can be used for quick estimate of some other unknown Stark width data for the ions in the same homologous or isoelectronic sequence, especially if the conditions are not satisfied to use more accurate theoretical methods.

QUASAR EMISSION LINES AS VIRIAL LUMINOSITY ESTIMATORS

P. Marziani¹, E. Bon², N. Bon², M. D'Onofrio³, A. del Olmo⁴, C. A. Negrete⁵ and D. Dultzin⁵

¹National Institute for Astrophysics (INAF), Padua Astronomical Observatory, Padua, Italy

²Astronomical Observatory, Volgina 7, 11060 Belgrade 38, Serbia ³ University of Padua, Department of Physics and Astronomy "Galileo Galilei", Padua, Italy

⁴Instituto de Astrofísica de Andalucía (IAA-CSIC), Granada, Spain ⁵Instituto de Astronomía, UNAM, Mexico

E-mail: paola.marziani@inaf.it, ebon@aob.rs, nbon@aob.rs, mauro.donofrio@unipd.it, chony@iaa.es, alenka@astro.unam.mx, deborah@astro.unam.mx

Quasars accreting matter at very high rates (known as extreme Population A [xA]) may provide a new class of distance indicators covering cosmic epochs from present day up to less than 1 Gyr from the Big Bang. We report on the developments of a method that is based on "virial luminosity" estimates from measurements of emission line widths of xA quasars. The approach is conceptually equivalent to the virial estimates based on early and late type galaxies. The main issues related to the cosmological application of luminosity estimates from xA quasar line widths are the identification of proper emission lines whose broadening is predominantly virial over a wide range of luminosity, and the assessment of the effect of the emitting region orientation with respect to the line of sight. We report on recent developments concerning the use of the AlIII λ 1860 intermediate ionisation line and of the Hydrogen Balmer line $H\beta$ as "virial broadening estimators."

POLARIZATION EFFECTS IN LASER-INDUCED PLASMA LASERS

L. Nagli¹, E. Stambulchik² and Y. Raichlin¹

¹Department of Physics, Ariel University, Ariel 40700, Israel ²Faculty of Physics, Weizmann Institute of Science, Rehovot 7610001, Israel E-mail: levna@ariel.ac.il, evgeny.stambulchik@weizmann.ac.il, raichlin@ariel.ac.il

A prominent lasing effect in laser-induced plasmas (LIP) of various species has been recently demonstrated, with the aluminum LIP studied in most detail. It is found that at any resonant pumping of Al atoms from the $3s^23p(^2P)$ doublet states, the lasing is observed at either 394.4 nm or 396.2 nm (transitions $3s^24s(^2S_{1/2}) \rightarrow 3s^23p(^2P_{1/2})$ and $3s^24s(^2S_{1/2}) \rightarrow 3s^23p(^2P_{3/2})$, respectively). The polarization properties of the lasing light are studied, finding that the polarization degree strongly varies depending on the pumping transition chosen. Furthermore, it is shown that the polarization degree can be reliably controlled by applying a relatively weak (\sim 0.2 T) external magnetic field. The results of a theoretical modeling closely match the experimentally observed phenomena.

THE SPECTRAL CHANGES AND BLR KINEMATICS OF ERUPTIVE CHANGING LOOK AGN

M. W. Ochmann and W. Kollatschny

Institute for Astrophysics, Friedrich-Hund-Platz 1, 37077 Göttingen, Germany E-mail: mochmann@astro.physik.uni-goettingen.de

Optical changing look AGN exhibit changes of their spectral type from Sy-1 to Sy-2 or vice versa. Interestingly, these changes may happen on time scales of weeks to months and are often accompanied by outburts in several frequency regimes. However, despite increasing interest in this topic, the cause for the changig look phenomenon is still unknown. Therefore, line profile studies of these eruptive spectral changes offer unique insight into AGN variability and allow – in combination with spectroscopic reverberation mapping – to determine the BLR kinematics. Here we present results of recent spectroscopic variability campaigns for HE 1136-2304 and NGC 1566 which exhibited outbursts in July 2014 and July 2018, respectively.

A NEW METHOD TO FIT LINE PROFILES FROM PLASMA WITH A SUM OF VOIGT PROFILES

A. Ortiz-Mora¹, C. Yubero¹, A. Sarsa¹, M. S. Dimitrijević² and A. Díaz-Soriano¹

¹Departamento de Física, Campus de Rabanales Edif. C2, Universidad de Córdoba, E-14071 Córdoba, Spain

²Astronomical Observatory, Volgina 7, 11060 Belgrade, Serbia

E-mail: fa2ormoa@uco.es, f62yusec@uco.es, <math>mdimitrijevic@aob.rs, f62disoa@uco.es

In recent years, Atomic Emission Spectroscopy techniques have been shown to be an excellent tool to determine plasma characteristic magnitudes. Among atomic emission lines, Hydrogen Balmer series lines are the most used. These lines are the result of the internal processes contributing to the total width of a spectral line in an independent manner. While most of these processes can be described in terms of analytical functions, this is not the case of the Stark broadening of Hydrogen lines, because of joint action of electrons and ions which influence differently due to large difference in masses. To date, analytical functions have been proposed for the Stark profiles of the H_{α} line and for the H_{β} line (Díaz-Soriano et al. 2018a,b). These functions are convoluted with those of the other internal processes in order to compare with the experimental profile. However, this procedure requires a large amount of computational effort. In this paper, a new fit procedure for line profiles from plasma has been proposed, based on the presentation of the experimental profile as a sum of Voigt profiles, which are computed by means of the Faddeeva function.

References

Díaz-Soriano, A., Alcaraz-Pelegrina, J. M., Sarsa, A., Dimitrijević, M. S., Yubero, C.: 2018a, A simple and accurate analytical model of the Stark profile and its application to plasma characterization. J. Quant. Spectrosc. Radiat. Transfer, **207**, 89.

Díaz-Soriano, A., Dimitrijević, M. S., Alcaraz-Pelegrina, J. M., Sarsa, A., Yubero, C.: 2018b, Simple and analytical function for the Stark profile of the H α line and its application to plasma characterization, J. Quant. Spectrosc. Radiat. Transfer, **217**, 111.

MAIN TRENDS OF THE MAIN SEQUENCE – THE CRUCIAL EFFECT OF VIRIAL FACTOR

S. Panda^{1,2}, P. Marziani³ and B. Czerny¹

¹Center for Theoretical Physics, Polish Academy of Sciences, Al. Lotników 32/46, Warsaw 02-668, Poland ²Nicolaus Copernicus Astronomical Center (PAS), ul. Bartycka 18, 00-716 Warsaw, Poland ³INAF-Astronomical Observatory of Padova, Vicolo dell'Osservatorio, 5, 35122 Padova PD, Italy

 $E\text{-}mail\colon panda@cft.edu.pl$

We address the effect of orientation of the accretion disk plane and the geometry of the broad line region (BLR) in the context of understanding the broad distribution of quasars. We utilize photoionization code CLOUDY to model the BLR in the context of Quasar Main Sequence, incorporating the grossly underestimated virial factor (f). Treating the aspect of viewing angle appropriately, we re-discover the dependence of the RFe sequence on L/LEdd ratio and the related observational trends - as a function of the SED shape, cloud density and composition, verified from prior observations. Sources with RFe in the range 1-2 (about 10% of all quasars, the so-called extreme Population A [xA] quasars) are explained as sources of high, and possibly extreme Eddington ratio along the RFe sequence. This result has important implication for the exploitation of xA sources as distance indicators for Cosmology. FeII emitters with RFe > 2 are very rare (<1 % of all type 1 quasars). Our approach also explains the rarity of these highest FeII emitters as extreme xA sources.

VARIABILITY IN SUPER MASSIVE BLACK HOLE BINARIES

L. Č. Popović¹ and S. Simić²

¹Astronomical Observatory, Volgina 7, 11060 Belgrade 38, Serbia ²Faculty of Sciences, Department of Physics, Radoja Domanovića 12, 34000 Kragujevac, Serbia E-mail: lpopovic@aob.rs, ssimic@kq.ac.rs

Super massive black hole binaries (SMBHB) at subpc scale cannot be spatially resolved, therefore, spectroscopic observations of SMBHB candidates is a way to detect such systems. Here we present a study about possibility to detect SMBHB systems using spectral observations in the optical spectral band (around $H\beta$ line). We made a SMBHB model where both components have accretion disks and broad line regions (BLRs) inside the Roche lobes which followed central black hole motion. Additionally, we assume that the system is surrounded with circum binary region which also can emit broad lines.

We explore spectral variability in H_{β} line and continuum at $\lambda = 5100 \text{Å}$ for SMBHB taking different parameters of binary systems. We show that most of line variation coming from orbital dynamics of the black holes, and that continuum variability is present only in cases when components have higher masses ($\sim 10^8$). The emitted flux from SMBHB is periodical, but the periodicity can be clearly seen in the case of high signal-to-noise (S/N) ratio.

VARIABILITY OF EMISSION LINES OF LARGE SAMPLE OF TYPE 1 AGN FROM THE SDSS-RM PROJECT

N. Rakić¹, D. Ilić² and L. Č. Popović³

¹Faculty of Science, University of Banjaluka, Mladena Stojanovića 2, 78000 Banjaluka, Republic of Srpska, B&H ²Faculty of Mathematics, University of Belgrade, Studentski Trg 16, 11000 Belgrade, Serbia ³Astronomical Observatory, Volgina 7, 11060 Belgrade 38, Serbia E-mail: nemanja.rakic@pmf.unibl.org, dilic@matf.bg.ac.rs, lpopovic@aob.bg.ac.rs

Time domain astronomy is highly important in understanding the nature of variable objects. Time variability of spectral characteristics holds essential information about the source physics. Here we present preliminary results of our investigation of spectral characteristics in a large sample of type 1 AGNs taken from the long-term monitoring campaign SDSS-RM project. The special attention of our research is dedicated to intrinsic Baldwin effect, an anticorrelation between the equivalent width of emission line and the flux of underlying continuum. This effect in spite huge amount of effort is still not well understood.

MODELING THE BROAD EMISSION LINE POLARIZATION IN ACTIVE GALACTIC NUCLEI

D. V. Savić^{1,2}, L. Č. Popović¹, R. W. Goosmann², F. Marin² and V. L. Afanasiev³

¹Astronomical Observatory, Volgina 7, 11160 Belgrade, Serbia ²Observatoire Astronomique de Strasbourg, Université de Strasbourg, CNRS UMR 7550, 11 rue de l'Université, 67000 Strasbourg, France ³Special Astrophysical Observatory, Russian Academy of Scienes, 369167 Nizhniy Arkhyz, Russia

E-mail: djsavic@aob.rs

Broad emission lines in Active Galactic Nuclei (AGNs) hold important clues to the key parameters that drive nuclear activity. With the current observing technology, it is not possible to directly resolve the central structure of AGNs. Spectropolarimetry of broad emission lines in AGNs allows us to indirectly probe the geometry and kinematics of the central engine as well as independent way of estimating the masses of supermassive black holes. We use 3D radiative transfer code STOKES for modeling scattering induced polarization of Mg II, H β and H α broad emission lines. Several cases of complex motions such as outflows are treated in addition to Keplerian motion.

THE INTRADAY VARIABILITY OF THE POLARIZATION VECTOR DIRECTION IN AGN S5 0716+714

E. Shablovinskaya

Special Astrophysical Observatory of Russian Academy of Science, Nizhnij Arkhyz, Russia

E-mail: e.shablie@yandex.com

The bright radio source S5 0716+714, which is usually classified as a BL Lac object, is one of the most intensively studied blazar. S5 0716+714 demonstrates extremely peculiar properties, such as the shortest time-scale of optical and polarimetric variations observed in blazars. In the given talk, we present the results of a 9-h polarimetric monitoring of S5 0716+714 with a \sim 70-s resolution carried out using the 6-m telescope BTA of the SAO RAS. The observation data analysis reveals the variability both in total and polarized light on the 1.5-hour timescales that specifies the size of the unresolved emitting region. The numerical model of polarization in jet with helical structure of magnetic field is suggested, and fitting the model reveals a magnetic field precession with a period $T\approx15$ d.

ON THE SPECTRAL SHAPES OF Ne II LINES RECORDED FROM THE CATHODE FALL REGION OF AN ABNORMAL GLOW DISCHARGE

Dj. Spasojević, N. Ivanović, N. Šišović, N. Nedić and N. Konjević

Faculty of Physics, University of Belgrade, Studentski trg 12, 11000 Belgrade 44, Serbia E-mail: djordjes@ff.bq.ac.rs

We present an iterative kinetic model of the cathode-fall region in an abnormal glow discharge of pure neon, which enables determination of the distribution of electric field strength E, the distribution of the number densities of Ne atoms and Ne⁺ ions together with the spectral shapes of Ne I and Ne II lines recorded end-on and sideon at various distances from the cathode. We compare our model predictions with corresponding experimental electric field strength distributions determined from Ne I 515.443 nm line recorded side-on under same experimental conditions. These Ne I line recordings enable experimental determination of the electric field distribution via measurement of the Stark shift $\Delta\lambda$ and by using the Stark shift coefficient C in a well known quadratic relation $\Delta \lambda = -\lambda^2 CE$; the value of C is reported in Ivanović et al. 2017. Furthermore, we compare the model prediction for the shape of Ne II 371.308 nm spectral line which serves as a test for validity of our theoretical model.

References

Ivanović, N. et al.: 2017, J. Phys. D: Appl. Phys., 50, 125201.

CHEMI-IONIZATION/RECOMBINATION PROCESSES IN THE BROAD-LINE REGION OF AGNs

V. A. Srećković¹, M. S. Dimitrijević^{2,3} and Li. M. Igniatović¹

¹Institute of Physics, Pregrevica 118, 11080 Zemun, Belgrade, Serbia ²Astronomical Observatory, Volgina 7, 11060 Belgrade, Serbia ³Sorbonne Université, Observatoire de Paris, Université PSL, CNRS, LERMA, F-92190 Meudon, France

E-mail: vlada@ipb.ac.rs, mdimitrijevic@aob.rs, ljuba@ipb.ac.rs

The importance of Chemi-ionization processes in $H^*(n) + H(1s)$ collisions in AGN BLR clouds has been investigated. These processes must have influence on ionization and the populations of hydrogen highly excited atoms in moderately ionized layers of dense parts of the BLR clouds. From the results it follows that these investigated processes are of interest for the research and modelling of such medium. The obtained results could be also useful for modeling of different stellar atmospheres, as well as for the investigation of Rydberg states of hydrogen and for the study of their influence during the cosmological recombination epoch (se e.g. Mihajlov et al. 2011).

References

Mihajlov, A. A., Ignjatović, L. M., Srećković, V. A., Dimitrijević, M. S.: 2011, ApJS, **2**. 193.

TOWARDS A NEW PARADIGM OF DUST STRUCTURE IN AGN: CIRCINUS GALAXY AND BEYOND

M. Stalevski

Astronomical Observatory, Volgina 7, 11060 Belgrade, Serbia E-mail: mstalevski@aob.rs

Recent observations which resolved the mid-infrared (MIR) emission of nearby active galactic nuclei (AGN), revealed that their dust emission appears prominently extended in the polar direction, at odds with the expectations from the canonical dusty torus. This polar dust, tentatively associated with dusty winds driven by radiation pressure, is found to have a major contribution to the MIR flux from scales of a few to hundreds of parsecs. When facing a potential change of paradigm, case studies of objects with the best intrinsic resolution are essential. One such source with a clear detection of polar dust is a nearby, well-known AGN in the Circinus galaxy. Motivated by observations across a wide wavelength range and on different spatial scales, we proposed a phenomenological model consisting of a thin dusty disk and a large-scale polar outflow in the form of a hyperboloid shell. With detailed radiative transfer modeling, we demonstrated that such a model is able to explain the peculiar MIR morphology on large scales seen by VLT/VISIR and the interferometric data from VLTI/MIDI which probe the small scales. In contrast, while providing a good fit to the integrated MIR spectrum, the dusty torus model fails to reproduce the spatially resolved interferometric data. Our results call for caution when attributing dust emission of unresolved sources entirely to the torus and warrant further investigation of the MIR emission in the polar regions of AGN. We put forth the disc + wind model of Circinus as a prototype for the dust structure in the polar dust AGN population.

SATELLITE SPECTRA FOR HYDROGEN PERTURBED BY OSCILLATING FIELDS

R. Stamm¹, I. Hannachi^{1,2}, M. Meireni¹, J. Rosato¹ and Y. Marandet¹

¹PIIM, Aix-Marseille Université-CNRS, centre Saint Jérôme, 13397 Marseille, France ²PRIMALAB, Faculty of Sciences, University of Batna 1, Batna, Algeria E-mail: roland.stamm@univ-amu.fr

A simple case for studying the effect of oscillating electric field on spectral line shapes in a plasma consists in taking a fixed magnitude E_0 for the perturbing electric field $E_0\cos(\omega t + \varphi)$, with ω and φ the frequency and phase of the field. Such a situation is observed in many laboratory plasmas when the oscillating field is created by external power systems in various electromagnetic frequency bands such as found with microwave generator (VHF, UHF, or microwaves), or laser radiation. For such a field, one expects the observation of a Blochinzew spectra [1], consisting of satellites separated by multiples of the oscillation frequency ω . Using a simple model, we will study on Lyman lines the conditions which are required for observing such a spectra in various plasma conditions.

References

[1] Blochinzew, D. I.: 1933, Phys. Z. Sov. Union, 4, 501.

THE MULTICOMPONENT NATURE OF Ly α , N V, Si IV, C IV BALS OF J131912.39+534720.5

D. Stathopoulos^{1,2}, E. Danezis¹, E. Lyratzi^{1,2}, A. Antoniou¹ and D. Tzimeas¹

¹National and Kapodistrian University of Athens, Faculty of Physics,
Department of Astrophysics, Astronomy and Mechanics, Panepistimioupoli,
Zographou 157 84, Athens, Greece

²Eugenides Foundation, 387 Syngrou Av., 175 64, Athens, Greece
E-mail: dstatho@phys.uoa.gr, edanezis@phys.uoa.gr, elyratzi@phys.uoa.gr,
ananton@phys.uoa.gr, dtzimeas@phys.uoa.gr

In this paper we report the discovery of a Broad Absorption Line (BAL) Quasar whose Ly α , N V, Si IV and C IV BALs consist of the same number of components. Utilizing two epoch spectra of J131912.39+534720.5, from the Sloan Digital Sky Survey (SDSS), we perform multicomponent fits to Lya, N V, Si IV and C IV BALs and BELs forming P-Cygni profiles. We analyze each BAL trough to nine doublets. Our model and the fitting criteria we impose during the fitting process guarantee that the number of doublets, each BAL trough is analyzed into, as well as the calculated physical parameters (radial velocities, optical depths, FWHMs) are uniquely determined. By resolving the high ionization BAL troughs into multiple components we study individually each absorbing system in the line of sight and probe its variability in a time interval of ten years. Finally, we investigate the correlation between BAL and BEL variability. Our results suggest that Lya, N V, Si IV and C IV BALs arise from the same clumpy gas clouds having similar locations, kinematic structure and physical conditions, indicating that quasar winds are far from being smooth and homogeneous. Finally, our findings suggest that variations exhibited by individual absorption components are due to changes in the ionization state of the outflowing gas.

THE INFLUENCE OF THE MAGNETIC FIELD ON THE ELECTRIC PROPERTIES IN WARM AND HIGH DENSE PLASMA

A. Tijani, M. T. Meftah and K. Touati

LRPPS laboratory Ouargla University, 30000, Algeria E-mail: mewalid@yahoo.com, meftah.tayeb@univ-ouargla.dz

We presented the theoretical formulas of longitudinal and transverse permittivities, as well as the dispersion law in the case of high temperature and highly extremely dense plasma. On the other hand, we found the electrical permittivity in a relativistic classical plasma. So we have used the distribution of Maxwell_Juttner that is more accurate for this kind of plasma. We obtained the corresponding dispersion curves. We can say that the imaginary part of our result is in good agreement with existing theoretical results.

EXPLORING THE POTENTIAL OF ASTA SOFTWARE IN ANALYSING BROAD EMISSION AND ABSORPTION LINES

D. Tzimeas¹, D. Stathopoulos^{1,2}, E. Danezis¹, E. Lyratzi^{1,2} and A. Antoniou¹

¹National and Kapodistrian University of Athens, Faculty of Physics,
Department of Astrophysics, Astronomy and Mechanics, Panepistimioupoli,
Zographou 157 84, Athens, Greece

²Eugenides Foundation, 387 Syngrou Av., 175 64, Athens, Greece
E-mail: dtzimeas@phys.uoa.gr, dstatho@phys.uoa.gr, edanezis@phys.uoa.gr,
elyratzi@phys.uoa.gr, ananton@phys.uoa.gr

In this work we present a method for the analysis of emission lines of various astronomical objects, such as Wolf Rayet, Cataclysmic Variable, O. B. Oe, Be stars and quasars, using ASTA software. We focus on spectra in which emission lines are blended with adjacent broad absorption lines forming P-Cygni type profiles. We highlight the ability of the suggested method not only to deblend the emission from the absorption profiles and study them independently but also to analyze these profiles to the individual components they consist of. We are thus able to study each individual emitting/absorbing system in the line of sight and probe its variability in time. We outline the advantages of the suggested method in investigating the variability of individual absorption and emission components of various astronomical objects compared to current complex profile analysis methods. Our recent research work is focused on: (i) The importance of analyzing both emission and absorption lines by using two new mathematical distributions developed by our team, Rotation (R) and Gauss-Rotation (GR). (ii) a new method of measuring the column density of each individual absorption/emission component and probe its time variability between different epochs. Multicomponent fitting of emission/absorption lines have been carried out using ASTA software, a spectral analysis software for displaying, fitting and analyzing astronomical emission and absorption spectra developed by our team.

EMISSION-LINES OF THE DWARF ELLIPTICAL GALAXY NGC 185

M. M. Vučetić¹, D. Ilić¹, O. Egovor^{2,3}, A. Moiseev^{2,3,4}, D. Onić¹, N. Petrov⁵, B. Arbutina¹ and D. Urošević¹

¹Department of Astronomy, Faculty of Mathematics, University of Belgrade, Studentski tra 16, 11000 Belgrade, Serbia ²Special Astrophysical Observatory, Russian Academy of Sciences, Nizhny Arkhyz 369167, Russia ³Lomonosov Moscow State University, Sternberg Astronomical Institute, Universitetsky pr. 13, Moscow 119234, Russia ⁴Space Research Institute, Russian Academy of Sciences, Profsoyuznaya ul. 84/32, Moscow 117997, Russia ⁵National Astronomical Observatory Rozhen, Institute of Astronomy, Bulgarian Academy of Sciences, 72 Tsarigradsko Shosse Blvd. bq-1784, Bulgaria E-mail: mandielic@math.rs. dilic@math.rs

Here we will present spectral observations of a dwarf elliptical galaxy NGC 185, which, in spite of its classification, exhibits signs of significant amount of gas, dust and recent star formation. Narrow band optical photometry showed presence of 12 emission line objects - PNe, SNR candidates and diffuse ionized gas. Spectral followup observations of selected objects were done with the SCORPIO multi-mode spectrograph at the 6-m telescope at Special Astrophysical Observatory of the Russian Academy of Science, both in low (FWHM $\sim 500 \; \mathrm{km \; s^{-1}}$) and high (FWHM $\sim 120 \; \mathrm{km}$ s^{-1}) resolution modes. We revealed the enhanced [SII]/H α and [NII]/H α line ratios in several objects, as well as high expansion velocities of the observed nebulae in the central part of the galaxy, indicating their nature as SNRs.



QUANTUM-MECHANICAL CALCULATIONS OF Ar XVI LINE WIDTHS

R. Aloui¹, H. Elabidi^{2,3} and S. Sahal-Bréchot⁴

¹ University of Tunis, ENSIT, Laboratoire de Spectroscopie et Dynamique Moléculaire, Tunis, Tunisia

> ² Umm Al-Qura University, Deanship of the Common First Year, Makkah Almukarramah, KSA

³ University of Carthage, FSB, Laboratoire de Spectroscopie et Dynamique Moléculaire, Zarzouna, Tunisia

⁴Sorbonne Université, Observatoire de Paris, Université, PSL, CNRS, LERMA, F-92190 Meudon, France

E-mail: rihabaloui88@gmail.com, haelabidi@ugu.edu.sa, sylvie.sahal-brechot@obspm.fr

Stark broadening and atomic data calculations have been developed for the most recent years, especially atomic and line broadening data for highly ionized ions of argon. The Lithium iso-electronic sequence ions are of considerable importance in astrophysical confined plasmas, and many of their emission lines are frequently observed in solar flares [1]. These ions are of additional interest in fusion reactors, such as TEXTOR specially the fifteen-time ionized argon (Ar XVI) [2].

The aim of the present work is to perform calculations of Stark broadening for 10 lines for the Ar XVI ion. Calculations have been performed at electron density $N_e = 10^{20} \text{ cm}^{-3}$ for electron temperature varying from 7.5×10^5 to 7.5×10^6 K. Calculations have been performed using our quantum mechanical approach [3,4]. No Stark broadening results in the literature to compare with. So, our results come to fill this lack of data.

Along our calculations, radiative atomic data (energy levels, line strengths, oscillator strengths and radiative decay rates) for this ion have been calculated using the University College London (UCL) codes (SUPERSTRUCTURE, DISTORTED WAVE, JAJOM). Our Ar XVI results have been compared with other results and good agreement has been found.

References

- [1] Thomas, R. J., Neupert, W. M.: 1994, Astrophys. J. Suppl., 91, 461.
- [2] Rosmej, F. B. et al.: 1999, Plasma Phys. Control. Fusion, 41, 191.
- [3] Elabidi, H., Ben Nessib, N., Sahal- Brchot S.: 2004, J. Phys. B: At. Mol. Opt. Phys., 37, 63.
- [4] Elabidi, H. et al.: 2008, J. Phys. B: At. Mol. Opt. Phys., 41, no 025702.

ON THE ATOMIC AND COLLISIONAL STRUCTURE OF THE ION Sc XVI

A. S. Altowyan¹, H. Elabidi^{2,3} and N. Ben Nessib^{4,5}

¹Department of Physics, Faculty of Science, Princess Nourah bint
Abdulrahman University (PNU), Riyadh, Saudi Arabia

²Department of Physics, Deanship of the Foundation Year, Umm Al-Qura University,
Makkah Almukarramah, Saudi Arabia

³Laboratoire de Spectroscopie et Dynamique Moléculaire, Faculté des Sciences de Bizerte, University of Carthage, Tunisia

⁴Department of Physics and Astronomy, College of Sciences, King Saud University, Saudi Arabia

⁵ GRePAA, INSAT, Centre Urbain Nord, University of Carthage, Tunis, Tunisia E-mail: ASAltowyan@pnu.edu.sa, haelabidi@uqu.edu.sa, nbennessib@ksu.edu.sa

We present the main results of our investigations of the atomic and collisional structure of the Sc XVI ion. The results have been theoretically determined by the Thomas-Fermi-Dirac-Amaldi potential (TFDA) approach using the AUTOSTRUC-TURE atomic structure code. We have calculated energy levels, oscillator strengths and collisional strengths of the carbon-like Sc XVI ion. Our calculations are compared with other theoretical and experimental results. Trends of these parameters according to the ion charge are also studied.

DETERMINATION OF THE ION TEMPERATURE IN A HIGH-ENERGY-DENSITY PLASMA USING THE STARK EFFECT

D. Alumot¹, E. Kroupp¹, E. Stambulchik¹, A. Starobinets¹, I. Uschmann² and Y. Maron¹

¹Faculty of Physics, Weizmann Institute of Science, Rehovot 7610001, Israel ²Institut für Optik und Quantenelektronik, Friedrich-Schiller-Universität Jena, Max-Wien-Platz 1, D-07743 Jena, Germany

We present experimental determination of the ion temperature in a neon-puff Zpinch. The diagnostic method is based on the effect of ion coupling on the Stark lineshapes. It was found, in a profoundly explicit way, that at stagnation the ion thermal energy is small compared to the imploding-plasma kinetic energy, where most of the latter is converted to hydromotion. The method here described can be applied to other highly non-uniform and transient high-energy-density plasmas.

AGN FEEDBACK IN OPTICAL LINES: [O III] PROPERTIES IN FLAT-SPECTRUM RADIO QUASARS AND NARROW-LINE SEYFERT 1

M. Berton^{1,2}, F. Gabrielli³, S. Ciroi³ and G. La Mura⁴

¹Finnish Centre for Astronomy with ESO, University of Turku, Finland ² Aalto University Metsähovi Radio Observatory, Finland ³ University of Padova, Italy ⁴Laboratory of Instrumentation and Experimental Particles Physics, Portugal E-mail: marco.berton@utu.fi

Blazars are a well-known class of active galactic nuclei (AGN) which harbors a relativistic jet pointed toward Earth, and source of electromagnetic emission from radio to γ rays. Blazars are divided into two classes, BL Lacertae objects (BL Lacs) and flat-spectrum radio quasars (FSRQs). This division, from a physical point of view, corresponds to an efficient accretion mechanism onto the black hole and a dense circumnuclear environment in FSRQs, and inefficient accretion and sparse environment in BL Lacs. The gas- and photon-rich environment of FSRQs produces prominent emission lines, very similar to those observed in other type 1 AGN. Finally, a third class of blazars is that of flat-spectrum radio-loud narrow-line Seyfert 1 (NLS1s). Identified as γ ray emitters after the launch of the Fermi Satellite, they are commonly believed to be a small-scale and low-power version of FSRQs.

One of the most prominent optical emission lines is the $[O III]\lambda 5007$ line. This line can provide important information about the physics of the narrow-line region (NLR), and about its interaction with the relativistic jet. Usually, the [O III] line can be efficienly modeled with two gaussian components. The first one represents the line core, that is the ionized gas at the same redshift as the host galaxy. The second one, called blue wing, represents instead an outflow component. In some cases, the whole line is shifted toward lower wavelength by more than 150 km s^{-1} , indicating the presence of a bulk outflowing motion in the NLR. Such sources, known as blue outliers, are fairly common among NLS1s. But what about FSRQs?

To study the presence of blue outliers among FSRQs and the [O III] kinematics, we selected a sample of γ -ray FSRQs whose spectrum is included in the SDSS, and analyzed their optical spectra. We also compared the results with a similar study carried out on NLS1s. Our results show that the NLRs of FSRQs and NLS1s are significantly different. In particular, blue outliers are much more common among NLS1s. In this poster we will present this and other results of our analysis, and provide a physical explanation that accounts for the observed properties.

PROBLEMS OF AUTOMATIC IDENTIFICATION OF EXTREME ACCRETING SOURCES

N. Bon¹, P. Marziani² and E. Bon¹

¹Astronomical Observatory, Volgina 7, 11060 Belgrade 38, Serbia ²National Institute of Astrophysics – INAF. Astronomical Observatory of Padova, Italy

E-mail: nbon@aob.rs, paola.marziani@oapd.inaf.it, ebon@aob.rs

Quasars that are found to radiate close to their Eddington limit might be used as distance indicators detectable at higher redshifts. We call them extreme Population A quasars (xA). These quasars show extremely strong FeII emission. On the other hand, there are quasars with strong contribution of stellar populations in its host galaxy that can mimic the FeII emission. Here we identify and discuss the properties of sources whose spectra mimic xA spectra to the point of creating problems in automatic identification procedures of xA sources. The risk is that they may be included in the sample of xA sources, and therefore mislead the inferences from true xA sources in cosmology studies.

ON SOME ASPECTS OF GALACTIC FEATURELESS-SPECTRUM SOURCES

L. Chmyreva and G. Beskin

Special Astrophysical Observatory, Nizhnij Arkhyz 369167, Russia E-mail: lisa.chmyreva@mail.ru

The problem of direct detection of a black hole event horizon still remains unresolved. Isolated stellar-mass black holes could be ideal objects for solving this problem, since the event horizon would not be screened by the surrounding interstellar plasma due to its low accretion rate. Theories predict that isolated black holes should exhibit featureless flat spectra covering the entire electromagnetic range. Sources classified as DC dwarfs, which demonstrate featureless spectra with no lines, are among such galactic sources, and they constitute a good sample for searching for possible black hole candidates among them. We analyze sources with available spectral, photometric, and proper motion data which fit the selection criteria to further differentiate between truly featureless spectra and low signal-to-noise ratio spectra with possible lines in order to distinguish between actual white dwarfs and isolated stellar-mass black hole candidates. We discuss how excluding the possibility of lines in the spectrum can point to sources of interest and use several examples to demonstrate the selection criteria for possible black hole candidates.

STARK BROADENING OF B I SPECTRAL LINES

M. Christova¹, M. S. Dimitrijević^{2,3} and S. Sahal-Bréchot³

¹Department of Applied Physics, Technical University-Sofia, 1000 Sofia, Bulgaria ²Astronomical Observatory, Volgina 7, 11060 Belgrade 38, Serbia ³Sorbonne Université, Observatoire de Paris, Université PSL, CNRS, LERMA, F-92190 Meudon, France

E-mail: mchristo@tu-sofia.bg, mdimitrijevic@aob.rs

Calculations of the Stark broadening parameters of neutral boron spectral lines have been presented. The work is based on the semi-classical theory developed in Sahal-Bréchot (1969a,b). Experimental values of energy levels in Kramida amd Ryabtsev (2007) have been applied.

References

Sahal-Bréchot, S.: 1969a, Impact theory of the broadening and shift of spectral lines due to electrons and ions in a plasma, $A \mathcal{E} A$, 1, 91-123.

Sahal-Bréchot, S.: 1969b, Impact theory of the broadening and shift of spectral lines due to electrons and ions in a plasma (continued), $A \mathcal{E} A$, 2, 322-354.

Kramida, A. E., and Ryabtsev, A. N.: 2007, A critical compilation of energy levels and spectral lines of neutral boron, Phys. Scr., 76, 544557.

STARK BROADENING OF SPECTRAL LINES WITHIN 3s⁵S°-3p⁵P MULTIPLET OF NEUTRAL OXYGEN

M. S. Dimitrijević^{1,2} and A. Bultel³

¹Astronomical Observatory, Volgina 7, 11060 Belgrade 38, Serbia ²Sorbonne Université, Observatoire de Paris, Université PSL, CNRS, LERMA, F-92190 Meudon, France

³ CORIA, UMR CNRS 6614, Normandie Université, 76801 Saint-Etienne du Rouvray cedex, France

E-mail: mdimitrijevic@aob.rs, arnaud.bultel@coria.fr

Theoretical and experimental consideration of Stark broadening of spectral lines within O I 3s⁵S^o-3p⁵P transition important for plasma diagnostic will be presented. The theoretical calculations are performed on the basis of the semi-classical theory developed in Sahal-Bréchot (1969a,b).

References

Sahal-Bréchot, S.: 1969a, Impact theory of the broadening and shift of spectral lines due to electrons and ions in a plasma, $A \mathcal{E} A$, 1, 91-123.

Sahal-Bréchot, S.: 1969b, Impact theory of the broadening and shift of spectral lines due to electrons and ions in a plasma (continued), $A \mathcal{E} A$, 2, 322-354.

THE (n-n')-MIXING PROCESSES IN THE HYDROGEN CLOUDS IN BROAD-LINE REGION OF AGNS

M. S. Dimitrijević^{1,2}, V. A. Srećković³ and Lj. M. Ignjatović³

¹Astronomical Observatory, Volqina 7, 11060 Belgrade, Serbia ²Sorbonne Université, Observatoire de Paris, Université PSL, CNRS, LERMA, F-92190 Meudon, France ³Institute of Physics, Pregrevica 118, 11080 Zemun, Belgrade, Serbia

E-mail: vlada@ipb.ac.rs, mdimitrijevic@aob.rs, ljuba@ipb.ac.rs

The role of (n-n')-mixing processes (Mihajlov et al. 2011) in $H^*(n) + H(1s)$ collisions in AGN BLR clouds has been investigated. Our investigation indicates that these processes must have influence on the populations of hydrogen highly excited atoms in moderately ionized layers of dense parts of the BLR clouds. From the results it follows that the investigated (n-n')-mixing processes are of interest for the research and modelling of such medium. The obtained results could be also useful for modeling of different stellar atmospheres, as well as for the investigation of hydrogen Rydberg states.

References

Mihajlov, A. A., Ignjatović, L. M., Srećković, V. A., Dimitrijević, M. S.: 2011, ApJS, **2**. 193.

ON THE SEMICLASSICAL PERTURBATION STARK SHIFTS OF Ar II SPECTRAL LINES

R. Hamdi^{1,2}, N. Ben Nessib³, S. Sahal-Bréchot⁴ and M. S. Dimitrijević^{4,5}

- ¹Deanship of the Foundation Year, Department of Physics, Umm Al-Qura University, Makkah, Kingdom of Saudi Arabia
- ² Groupe de Recherche en Physique Atomique et Astrophysique, Faculté des Sciences de Bizerte, Université de Carthage, Tunisia
- ³Department of Physics and Astronomy, College of Science, King Saud University, PO Box 2455, Riyadh 11451, Saudi Arabia
 - ⁴Sorbonne Université, Observatoire de Paris, Université PSL, CNRS, LERMA. F-92190 Meudon, France
 - ⁵Astronomical Observatory, Volgina 7, 11060 Belgrade, Serbia

E-mails: Rafik.Hamdi@istls.rnu.tn, nbennessib@ksu.edu.sa, sylvie.sahal-brechot@obspm.fr, mdimitrijevic@aob.rs

Using semiclassical perturbation approach in impact approximation, Stark shifts for singly charged argon (Ar II) spectral lines have been calculated as a function of temperature for 300 spectral lines for collisions with electrons, protons, singly charged helium and singly charged argon. Energy levels and oscillator strengths needed for this calculation were determined using Hartree-Fock method with relativistic correction (HFR). We compared our results with experimental values for 175 spectral lines. In this contribution we will present and discuss a part of these results as an example. This work extends our previous one (Hamdi et al. 2018).

References

Hamdi, R., Ben Nessib, N., Sahal-Brchot, S., Dimitrijević M. S.: 2018, MNRAS, 475, 800.

PHOTOIONIZATION OF THE Li₂⁺, Na₂⁺ and LiNa⁺ MOLECULAR IONS IN ALKALI GEO-COSMICAL PLASMAS

Lj. M. Ignjatović¹, V. A. Srećković¹ and M. S. Dimitrijević^{2,3}

¹Institute of Physics, Pregrevica 118, 11080 Zemun, Belgrade, Serbia ²Astronomical Observatory, Volgina 7, 11060 Belgrade, Serbia ³Sorbonne Université, Observatoire de Paris, Université PSL, CNRS, LERMA, F-92190 Meudon, France.

E-mail: vlada@ipb.ac.rs, ljuba@ipb.ac.rs, mdimitrijevic@aob.rs

Opacities of the solar and other stellar atmospheres are naturally caused by a large number of radiative processes. For the development of more sophisticated stellar atmosphere models, it is needed further investigation of the known processes and the inclusion of all processes not considered before. Here, the strict quantum-mechanical method was used for the determination of the average cross-section for the photodissociation of the three alkali molecular ions Li₂, Na₂ and LiNa⁺. We present the results of calculation in the tabulated form easy for further use with a particular accent to the applications for astrophysical plasma research and low temperature laboratory plasma created in gas discharges, where plasma conditions may be favorable for processes investigated here.

THE BROAD LINE REGION PHYSICS IN ACTIVE GALAXIES: ATOMIC PROCESSES IN THE SUPERMASSIVE BLACK HOLE VICINITY

D. Ilić 1 , S. Ciroi 2 , V. A. Srećković 3 , M. S. Dimitrijević 4,5 and L. Č. Popović 1,4

¹Department of Astronomy, Faculty of Mathematics, University of Belgrade,
Studentski trg 16, 11000 Belgrade, Serbia

²Dipartimento di Fisica e Astronomia "G. Galilei", Università di Padova,
Vicolo dell'Osservatorio 3, 35122, Padova, Italy

³Institute of Physics Belgrade, Pregrevica 118, 11080 Zemun, Serbia

⁴Astronomical Observatory, Volgina 7, 11060 Belgrade, Serbia

⁵Sorbonne Université, Observatoire de Paris, Université PSL, CNRS, LERMA,
F-92190, Meudon, France

E-mail: dilic@matf.bq.ac.rs, vlada@ipb.ac.rs, mdimitrijevic@aob.rs

Active Galactic Nuclei (AGNs) are an ideal laboratory to study the physics of the ionized gas in extreme conditions that are hardly reproduced on Earth. Notwithstanding the fact that AGNs are known and studied since several decades, the physics of the ionized gas, and in particular of the BLR, is still poorly understood. In order to develop and improve diagnostic methods needed for the estimation of the physical conditions in the particular parts of AGNs the investigation of the influence of various relevant atomic and molecular collisional processes is needed. This is particularly significant for better estimate of the hydrogen Balmer lines fluxes, which usage for effective temperature diagnostics in astrophysical plasma is limited by errors from the line formation models and uncertainties in used atomic data of hydrogen atom and inelastic collisions. The aim of this contribution is to go deep in the physics of AGN, to investigate some atomic ionization and excitation processes and revise their role.

MACHINE LEARNING AND THE QUASAR EMISSION LINE PROPERTIES

I. Jankov 1 and D. Ilić 2

¹Department of Physics, University of Novi Sad, Tra Dositeja Obradovića 3, 21000 Novi Sad, Serbia

²Department of Astronomy, Faculty of Mathematics, University of Belgrade, Studentski tra 16, 11000 Belgrade, Serbia

E-mail: jankov.isidora@gmail.com, dilic@matf.bq.ac.rs

Quasars are extremely bright objects with rapidly accreting supermassive black hole at their center. They exhibit a wide range of spectral characteristics and by studying them we can learn about the physical conditions in these extreme environments. Surveys of large number of quasars showed that there is a correlation between some of their spectral parameters. The parameter space with the strongest correlation found between parameters is called Eigenvector 1, where many properties correlate with the strength of optical iron and [OIII] emission. These correlations were found using mathematical tools such as principal component analysis (PCA) which is an unsupervised machine learning algorithm. One of the results obtained by applying PCA was the existence of the quasar "main sequence" which shows a strong correlation between FWHM of H β line and equivalent width of FeII emission line. It is thought that the driving force behind this correlation is the accretion rate. PCA and other machine learning algorithms can be applied on the data from widely available databases such as Sloan Digital Sky Survey. In this contribution we will apply different machine learning algorithms on large quasar spectral data sets with a goal to find possible correlations between spectral parameters and potentially describe a physical mechanism behind these correlations.

THE HIDDEN BROAD LINE REGION IN SPECTRA OF SEYFERT 2 GALAXIES

J. Kovačević-Dojčinović, M. Lakićević and L. Č. Popović

Astronomical Observatory, Volgina 7, 11060 Belgrade 38, Serbia E-mail: jkovacevic@aob.rs, mlakicevic@aob.rs, lpopovic@aob.rs

We applied the Spectral Principal Component Analysis (SPCA) decomposition to the large sample of the Seyfert 2 galaxies, taken from Sloan Digital Sky Survey (SDSS) database, with S/N>20. After applying the SPCA, in the case of 48 objects, we found that beside stellar and AGN type 2 spectra, there are also hidden Broad Line AGN spectra, with continuum luminosity of 5-15 % of the total continuum luminosity and with very broad emission lines (average width $\sim 13000 \text{ km/s}$). We investigated the possibility that these weak broad emission lines represent the emission from hidden Broad Line Region, observed edge-on through clumpy torus structure.

THE UV AND OPTICAL Fe II SEMI-EMPIRICAL MODELS AND THEIR APPLICATION FOR AGN TYPE 1 SPECTRA

J. Kovačević-Dojčinović and L. Č. Popović

Astronomical Observatory, Volqina 7, 11060 Belgrade 38, Serbia E-mail: jkovacevic@aob.rs, lpopovic@aob.rs

Here we presented our optical Fe II (4000-5500 Å) and the improved UV Fe II semi-empirical model in 2600-3200 Å range and discussed their application for AGN type 1 spectra. We compared our Fe II semi-empirical models with other empirical and theoretical UV and optical Fe II templates from literature, and analysed their differences. We tested how application of different Fe II templates affects to $H\beta$ + optical Fe II and Mg II + UV Fe II decomposition, and consequently to obtained pure $H\beta$ and Mg II shapes, after Fe II removing. We found that differences are small in the case of obtained $H\beta$ profiles, while in the case of the Mg II line, they are larger, since the differences between considered UV Fe II templates are more significant.

UNDERSTANDING OF THE STANDARD MODEL OF AGN THROUGH THE OPTICAL AND MID-INFRARED SPECTROSCOPY

M. Lakićević¹, L. Č. Popović^{1,2} and J. Kovačević-Dojčinović^{1,2}

¹Astronomical Observatory Belgrade; Volgina 7, 11060 Belgrade, Serbia ²Isaac Newton Institute of Chile, Yuqoslavia Branch

E-mail: mlakicevic@aob.rs

Some authors suggested that the difference between Narrow and Broad line Seyfert 1 galaxies might be only the consequence of the inclination angle of the Broad Line Region (BLR). We investigate the connection of various spectral optical and mid-infrared parameters with the inclination angle of active galactic nuclei (AGN), calculated on the basis of the standard model. The sample are close, well-explored AGNs, where the size of BLR is measured by the reverberation mapping. The black hole mass is estimated using methods other than the virial method. Other efforts to understand Narrow line Seyfert 1s are discussed as well.

THE CONNECTION BETWEEN BROAD Hβ RED ASYMMETRY AND GRAVITATIONAL REDSHIFT IN AGN TYPE 1

S. Marčeta-Mandić¹, J. Kovačević-Dojčinović², L. Č. Popović² and M. Lakićević²

¹Mathematical Faculty, University of Belgrade, Studentski trg 16, 11000 Belgrade, Serbia ²Astronomical Observatory, Volgina 7, 11060 Belgrade 38, Serbia E-mail: sladjana@aob.rs, jkovacevic@aob.rs

Here we investigate connection between red asymmetry of the broad $H\beta$ emission lines and gravitational redshift for the sample of 97 Type 1 Active galactic Nuclei (AGN). The spectra of these objects were obtained from SDSS DR12, with respect to following characteristics: wide range of object luminosity and remarkable red asymmetry of the broad $H\beta$ emission line profiles. Also, we ensured to include in the sample only objects with the sigma (σ) value of host galaxy stellar component estimated in the literature. Since the spectral parameters, as the full width at half maximum (FWHM) of the broad H β and the σ of stars in a host galaxy, are indicators of the mass of a super-massive black hole nested in the very center of an AGN, we wanted to explore if there is correlation of these parameters with the broad H β red asymmetry, which is expected if the red asymmetry is related with the gravitational redshift mechanism. We found a strong correlation of the broad H β red asymmetry with the FWHM, and a weak correlation with the σ of stars. These results imply that the broad $H\beta$ red asymmetry is probably connected with the gravitational redshift.

STARK BROADENING PARAMETERS USING SEMICLASSICAL METHOD OF SEVERAL S II MULTIPLETS

N. Milovanović and M. S. Dimitrijević

Astronomical Observatory, Volgina 7, 11060 Belgrade 38, Serbia E-mail: nmilovanovic@aob.rs, mdimitrijevic@aob.rs

Stark broadening of spectral lines is the dominant pressure broadening mechanism in hot, early-type, stars and white dwarf atmospheres. We present electron-, proton-, and helium-ion-impact broadening parameters for several S II multiplets occuring in stellar spectra using semiclassical method. Comparison of semiclassical method, modified semiclassical method, ab inition atomic parameters calculations using Cowan code and experimental data are given.

HYDROGEN BALMER SPECTRAL LINES IN SPECTROSCOPY OF UNDERWATER ELECTRIC SPARK DISCHARGE PLASMA

A. Murmantsev¹, A. Veklich¹, V. Boretskij¹ and K. Lopatko²

¹ Taras Shevchenko National University of Kyiv, 64/13, Volodymyrska str., Kyiv, Ukraine

²National University of Life and Environmental Sciences of the Ukraine, Kyiv, Ukraine

E-mail: murmantsev.aleksandr@gmail.com

The behavior of the Balmer series spectral lines profiles in the underwater electric spark discharge plasma between copper granules is investigated. Specially developed pulse power source is used to initiate a discharge between copper granules immersed into the deionized water. Typical values of voltage are of [40, 200] V, current is up to 150 A and pulse frequency is in the range of [0.2, 2] kHz. The voltage, applied to electrodes, caused a current flow along the chain of closely arranged granules in the stochastic switching mode. Optical emission spectroscopy methods are used for diagnostics of such discharge plasma. Profiles of $H\alpha$ and $H\beta$ hydrogen lines, exposed to the Stark mechanism of spectral lines' broadening, are used to determine electron density. The Boltzmann plot of copper lines' intensities are used to determine the plasma temperature additionally.

X-RADIATION SPECTRA IMPORTANT FOR THE D-REGION IONIZATION DURING SOLAR X-RAY FLARES

A. Nina¹, V. Čadež², M. Lakićević² and L. Č. Popović²

¹Institute of Physics Belgrade, University of Belgrade, 11080 Belgrade, Serbia ²Astronomical Observatory, Volqina 7, 11060 Belgrade, Serbia E-mail: sandrast@ipb.ac.rs, vcadez@aob.rs, mlakicevic@aob.rs, lpopovic@aob.rs

The terrestrial ionosphere is permanently exposed to solar radiation whose influence on processes in ionospheric plasma is space and time dependent. Namely, the radiation spectra, absorption in higher layers, total ionization cross-sections and ionospheric properties are not uniform in time and space. The resulting effects of the solar line and continuum radiation on the ionospheric plasma are very complex which requires studies based on adequate modeling and application of specific numerical tools in solving multi-parameter equations.

In this work we present a procedure for determination of time evolution of the X-radiation spectrum and influences of photons dominating in ionization processes in the ionospheric D-region during solar X-ray flares. We use real observational data obtained by the GOES satellite and very low frequency radio signal emitted in Germany and recorded in Serbia.

VARIATIONS IN SAR AND GNSS SIGNAL PROPAGATIONS IN THE LOW IONOSPHERE DUE TO INCREASE IN INTENSITY OF SPECTRAL LINES AND CONTINUUM DURING SOLAR X-RAY FLARES

A. Nina¹ and G. Nico²

¹Institute of Physics Belgrade, University of Belgrade, 11080 Belgrade, Serbia ²Istituto per le Applicazioni del Calcolo (IAC), Consiglio Nazionale delle Ricerche (CNR), Bari, Italy

E-mail: sandrast@ipb.ac.rs, g.nico@ba.iac.cnr.it

Characteristics of the solar hydrogen $\mathrm{Ly}\alpha$ and X lines, and X radiation continuum are very important for properties of the terrestrial ionosphere. Keeping in mind that these domains of the electromagnetic radiation can significantly affect electric properties of this atmospheric layer it is clear that variations in the incoming relevant radiation intensity affects propagation of electromagnetic waves including telecommunication and satellite signals.

In this study we analyze the influence of X-radiation increase on propagation of SAR (Synthetic aperture radar) and GNSS (Global Navigation Satellite System) signals within the ionospheric D-region during occurrence of solar X-ray flares. These signals play very important role for different types of practical applications including positioning, Earth observations etc. For this reason research of variation of spectral characteristic of solar radiation due to this astrophysical phenomenon is important not only for scientific studies but for life of people and their everyday activities to commercial applications.

Faculty of Mathematics, University of Belgrade, 2019

Poster

SPECTRAL VARIABILITY OF THE SEYFERT 1 GALAXY WPVS 48

M. Probst and W. Kollatschny

Institute of Astrophysics, University of Göttingen, Friedrich-Hund-Platz 1. 37077 Göttingen, Germany

> E-mail: mprobst@astro.physik.uni-goettingen.de. wkollat@astro.physik.uni-goettingen.de

Reverberation mapping is one of the most famous tools in the research on Active Galactic Nuclei (AGN). This method is based on the high variability of the AGN's continuum and its response in the emission lines on timescales of days and weeks to years. As the origins of the contributions from the continuum and the emission lines lie in different regions of the AGN, properties of the internal structure and the mass of the central black hole can be inferred. However, this method is very time-consuming, considering the amount of observation time required in order to receive robust data. Hence, reverberation mapping was applied to only some dozen galaxies. With this in mind, any additional application will support a profound understanding of AGN. In this case, optical data from the galaxy of type Sevfert 1 'WPVS 48' were taken at SALT during a campaign from November 2013 till June 2014. The continuum was observed in the wavelengths ranging from 4300Å to 7400Å. This includes the important emission lines $H\alpha$ and $H\beta$. The results of this analysis will be presented.

INFLUENCE OF SPIN-ORBIT INTERACTION ON LONG-RANGE POTENTIAL CURVES OF Cs₂, Rb₂ AND Rb-Cs MOLECULES

H. Rakić¹ and R. Beuc²

 $^1Infosistem,\ HR\text{-}10000\ Zagreb,\ Croatia$ ²Institute of Physics, HR-10000 Zagreb, Croatia E-mail: beuc@ifs.hr

We have studied the long-range interaction potentials of homonuclear and heteronuclear alkali metal dimers Cs2, Rb2 and Cs-Rb for molecular states which dissociate into one atom in the ground $n_0S_{1/2}$ state and the other in one of the excited $nS_{1/2}$ or $nP_{1/2,3/2}$ states.

Dominant electrostatic interaction of neutral atoms in the region of large interatomic distances is the dipole-dipole interaction which gives resonance contribution in the case of homonuclear dimers with asymptote $n_0S_{1/2} + nP_{1/2,3/2}$ and van der Waals contribution in all other cases. Various cases were analyzed by Movre and Beuc (1985), Marinescu et al. (1994) and Marinescu and Dalgarno (1995). In all these calculations, atomic radial wave functions dependent on principal and angular quantum numbers (n, l) has been used. Hundred years ago Rasetti (1924) noticed the anomaly in the dipole oscillator strengths in the cesium and rubidium principal series. Fermi (1930) explained the anomaly as a consequence of spin-orbit interaction and suggested an atomic radial wave function dependent on the total angular momentum j.

The aim of our research was to determine the influence of spin-orbit interaction, correctly included in the radial wave function, on the resonance and van der Waals interaction of alkali dimers. In our calculations we use effective valence electron potential described by empirical l- and j- dependent pseudo potential (Hafner and Schwarz, 1978). The energy and wave functions of valence electrons are determined by diagonalization of Hamiltonian on the grid (Vrinceanu and Dalgarno, 2008).

References

Movre, M., Beuc, R.: 1985, Phys. Rev. A, 31, 2957-2967.

Marinescu, M., Sadeghpour, H. R., Dalgarno, A.: 1994, Phys. Rev. A, 49, 982.

Marinescu, M. and Dalgarno, A.: 1995, *Phys. Rev. A*, **52**, 311.

Rasetti, F.: 1924, Nuovo Cimento, 1, 115.

Fermi, E.: 1930, Z. Phys., **59**, 680.

Hafner, P., Schwarz, W. H. E.: 1978, J. Phys. B, 11, 217-233.

Vrinceanu, D., Dalgarno, A.: 2008, J. Phys. B, 41, 215202 (8pp).

FITTING THE H β LINE IN TYPE 1 AGNs

N. Rakić¹ and D. Ilić²

¹Faculty of Science, University of Banjaluka, Mladena Stojanovića 2, 78000 Banjaluka, Republic of Srpska, B&H ²Faculty of Mathematics, University of Belgrade, Studentski Trg 16, 11000 Belgrade, Serbia

E-mail: nemanja.rakic@pmf.unibl.org

Here we present a complete procedure to measure continuum and emission lines flux from the spectra taken from the Sloan Digital Sky Survey Database, which is fitting the $H\beta$ line region of type 1 active galactic nuclei. The procedure is written in Python and includes: calibration of spectra, removal of host galaxy contribution, continuum subtraction, and modeling of $H\beta$ and the region around the line.

THE COLLISIONAL ATOMIC PROCESSES: RYDBERG ALKALI ATOMS

V. A. Srećković¹, Lj. M. Ignjatović¹ and M. S. Dimitrijević^{2,3}

¹Institute of Physics, Pregrevica 118, 11080 Zemun, Belgrade, Serbia ²Astronomical Observatory, Volgina 7, 11060 Belgrade, Serbia ³Sorbonne Université, Observatoire de Paris, Université PSL, CNRS, LERMA, F-92190 Meudon. France

 $E\text{-}mail:\ vlada@ipb.ac.rs,\ ljuba@ipb.ac.rs,\ mdimitrijevic@aob.rs$

The rate coefficients for the chemi-ionization (CI) processes in $\mathrm{Na}^*(n)+\mathrm{Na}$, $\mathrm{Li}^*(n)+\mathrm{Na}$, $\mathrm{Li}^*(n)+\mathrm{Li}$ and $\mathrm{H}^*(n)+\mathrm{Li}$ collisions are presented for a wide region of temperatures and principal quantum numbers. The presented values of the rate coefficients are very useful for the improvement of modelling and analysis of different layers of weakly ionized plasmas in atmospheres of various stars (photosphere of Sun, lithium stars, etc) where these and other CI processes could be important and could change the optical characteristics (Mihajlov et al 2011; Srećković et al. 2014). Also, the results are of interest in spectroscopy of low temperature laboratory plasma created in gas discharges, for example in microwave-induced discharges at atmospheric pressure, where such plasma conditions may be favorable.

References

Mihajlov, A. A., Ignjatović, L. M., Srećković, V. A., Dimitrijević, M. S.: 2011, *ApJS*, **2**, 193.

Srećković, V. A., Mihajlov, A. A., Ignjatović, L. M. and Dimitrijević, M. S.: 2014, *Adv Space Res*, **54**, 1264.

SPAMM SPECTRAL PROPERTIES OF AGNs MODELED WITH MCMC

J. M. Taylor, G. De Rosa and A. King

Space Telescope Science Institute, 3700 San Martin Drive, Baltimore, MD 21210, U.S.A.

E-mail: jotaylor@stsci.edu

AGN spectra suffer from blending of multiple emission and absorption components that arise from physically distinct sources at a variety of distance scales from the central BH (e.g. accretion disk, host galaxy, narrow and broad emission lines). Blended features in AGN spectra can lead to biases that can affect BH mass measurements by more than an order of magnitude. Using spectral decomposition, a model is defined that attempts to simultaneously reproduce all AGN components. Most spectral decomposition techniques use best-fit optimization algorithms that are extremely inefficient in sampling the parameter space and do not provide robust estimates of the uncertainties and correlations between different spectral components. These approaches also rely on assumptions that some spectral regions are affected by one component only, and can be used to "fix" the parameters for those components. Our innovative code, SPAMM, addresses all of these issues. SPAMM is an open-source Python package that uses a Bayesian approach and MCMC techniques to perform spectral decomposition on AGN spectra while providing a full description of uncertainties in the models.

PHOTOMETRIC REVERBERATION MAPPING OF AGNs AT 0.1 < z < 0.8

R. Uklein^{1*}, E. Malygin^{1,2†}, A. Grokhovskaya¹ and A. Perepelitsyn¹

¹Special Astrophysical Observatory of Russian Academy of Science, Nizhnij Arkhyz, Russia ²Kazan Federal University, Kazan, Russia E-mail: *uklein@sao.ru, †playground@mail.ru

We present the investigation of the characteristic sizes of the broad-line region (BLR) in active galactic nuclei (AGN) based on photometric reverberation mapping for the improvement of the correlation between BLR size and luminosity $L(\lambda)$ on the 5100 Å. We use a homogeneous sample of AGN at the redshifts cover 0.1 < z < 0.8 located near the sky north pole that allows us to monitor the objects throughout the year. Regular observations are needed to obtain the data of light curves in the broad hydrogen line (H α or H β) and the optical continuum near the line with the 250 Å-band filters. The time delay between two curves corresponds to the linear size of the BLR which is unresolved geometrically. The observations are carried out with the 1-meter Zeiss telescope of the Special Astrophysical Observatory of Russian Academy of Science (SAO RAS). In the given poster, the observational technique of the photometry with unstable atmosphere, the choice of the local standards in the fields and first results are presented.

THE INFLUENCE OF SOLAR RADIATION FLUX ON POSSIBLE STATIONARY AND LOCALIZED STRUCTURES IN IONOSPHERE

M. Vukčević¹, A. Nina², V. Čadež¹ and L. Č. Popović¹

¹Astronomical Observatory, Volgina 7, Belgrade, Serbia ²Institute of Physics, University of Belgrade, 11080 Belgrade, Serbia E-mail: mvukcevic@aob.rs

The structure and characteristics of the ionosphere vary in time depending mostly on the solar activity. Since the ionosphere has characteristics of plasma, densities of electrons and ions are very sensitive to electromagnetic disturbances coming from the Earth and outer space, affecting human activities. Ionospheric parameters are strongly influenced by variations of electromagnetic radiation, including variations in intesities of both, spectral lines and continuum. For this reason, theoretical models of the ionosphere are of great importance in understanding and predicting the resulting turbulent regions of the ionosphere. In this work, we develop nonlinear kinetic theory for weakly magnetized electron-ion plasma and discus possibility to obtain a time stationary, coherent, localized solution. Analyzing general conditions typical for ionosphere, we can make conclusion on the dispersive properties of the considered region, as well as on the possible nonlinearities that could be balanced by dispersion, creating such structures.

PROGRAMME

12th Serbian Conference on Spectral Line Shapes in Astrophysics, Vrdnik 2019

Monday, June 3

16:40 – 17:00 Coffee&tea break

15:30 – 17:00	Arrival and registration
17:00 – 17:30	Opening ceremony with coffee&tea
SPECTRAL LINE 17:30 – 18:00 18:00 – 18:30 18:30 – 19:00	SHAPES IN GENERAL Chair: Evgeny Stambulchik Christian Parigger: Laboratory hydrogen laser-plasma and white-dwarf stars line shapes Peter van Hoof: Current and future development of the photoionisation code CLOUDY Hervé Lamy: Polarisation of Auroral line emissions on Earth: a review
19:00 – 21:00	Welcome reception
Tuesday, J	lune 4
SPECIAL SESSIO 9:00 - 9:30 9:30 - 10:00 10:00 - 10:20 10:20 - 10:40 10:40 - 11:00 11:00 - 11:30	N: AGN VARIABILITY, DEDICATED TO ALLA I. SHAPOVALOVA Luka Č. Popović: Spectral lines and supermassive black hole mass measurements Pu Du: Signatures of close binaries of supermassive black holes from reverberation Saša Simić: Variability in super massive black hole binaries Edi Bon: Possible SMBBH signatures in some AGN broad emission lines Wolfram Kollatschny: MUSE observations of the merging AGN system NGC 6240 Coffee&tea break
SPECIAL SESSIO 11:30 – 12:00 12:00 – 12:30 12:30 – 13:00 13:00 – 13:20 13:20 – 13:40	N: AGN VARIABILITY, DEDICATED TO ALLA I. SHAPOVALOVA Chair: Dragana Ilid Bozena Czerny: Modelling broad emission lines in active galactic nuclei Victor L. Afanasiev, Elena Shablovinskaia: Active galactic nuclei in polarized light Gisella De Rosa: Emission line variability in the AGN STORM dataset Anđelka Kovačević: Periodicity detection in the broad line and continuum light curves of active galactic nuclei Nemanja Rakić: Variability of emission lines of large sample of type 1 AGN from the SDSS-RM project
13:40 – 15:00	Lunch break
SPECTRAL LINE 15:00 – 15:30 15:30 – 16:00 16:00 – 16:20 16:20 – 16:40	PHENOMENA IN DWARF STARS Gillian Peach: The resonance lines of sodium and potassium in brown dwarf spectra Joel Rosato: Modeling of hydrogen Balmer lines for the diagnostic of magnetic white dwarf atmospheres Dimitrios Tzimeas: Exploring the potential of ASTA software in analysing broad emission and absorption lines Antonios Antoniou: Time scale variations of C IV and Si IV P-Cygni profiles in the UV Spectrum of the O-star HD 93521

June 3-7, 2019, Vrdnik, Serbia

Book of Abstracts, Eds. D. Ilić, E. Stambulchik, A. Kovačević and L. Č. Popović
Faculty of Mathematics, University of Belgrade, 2019

Chair: Anđelka Kovačević

12th Serbian Conference on Spectral Line Shapes in Astrophysics, Vrdnik 2019

SPECTRAL LINES IN ASTROPHYSICAL AND LABORATORY PLASMA

17:00 – 18:30 Poster session (**3min** presentations)

Wednesday, June 5

SPECTRAL LINE	PHENOMENA IN EXTRAGALACTIC OBJECTS	Chair: Bozena Czerny
9:00 - 9:30	Stefano Ciroi: Supersoft Be binaries in the Magellanic clouds	
9:30 - 10:00	Sergei Dodonov, Aleksandra Grokhovskaya: Study environmen	ital dependence of galaxy
	properties	
10:00 - 10:20	Paola Marziani: Quasars emission lines as virial luminosity estin	nators
10:20 – 10:40	Swayamtrupta Panda: Main Trends of the Main Sequence – the Factor	crucial effect of Virial
10:40 - 11:00	Martin Ochmann: Spectral changes and BLR kinematics of erup	tive changing look AGN
11:00 – 11:30	Coffee&tea break	
SPECTRAL LINE	PHENOMENA IN EXTRAGALACTIC OBJECTS	Chair: Gisella De Rosa
11:30 –12:00	Palle Møller: Abs- and em-line profiles of DLA selected galaxies matter halo profiles	: the signature of dark
12:00 – 12:20	Elena Shablovinskaya: Intraday variability of the polarization ve 0716+714	ctor direction in AGN S5
12:20 - 12:40	Evangelia Lyratzi: Variability of Si IV and C IV broad absorption a	and emission lines of
	Wolf-Rayet stars, cataclysmic variables, hot emission stars and	quasars using GR model
	and ASTA software	
12:40 – 13:00	Dimitrios Stathopoulos: Multicomponent nature of Ly α , N V, Si	IV, C IV BALs of
	J131912.39+534720.5	
13:00 - 14:00	Lunch break	
14:00	Conference excursion	

Thursday, June 6

COLLISIONS AN	ID SPECTRAL LINE SHAPES	Chair: Gillian Peach
9:00 - 9:30	Mohammed Koubiti: Spectral lines issues of hydrogen ar	nd impurity emitters in fusion
	plasmas	
9:30 - 10:00	Andrei N. Klyucharev: Autoionization widths of cold Ryd	berg atomic complexes
10:00 – 10:20	Vladimir A. Srećkovlć: Chemi-ionization/recombination p region of AGNs	rocesses in the broad-line
10:20 – 10:40	Antonio Ortiz-Mora, Milan S. Dimitrijević: A new method with a sum of Voigt profiles	to fit line profiles from plasma
10:40 – 11:00	Lev Nagli: Polarization Effects in Laser Induced Plasma La	sers (LIPL)
11:00 - 11:30	Coffee&tea break	

XII SERBIAN CONFERENCE ON SPECTRAL LINE SHAPES IN ASTROPHYSICS

June 3-7, 2019, Vrdnik, Serbia

Book of Abstracts, Eds. D. Ilić, E. Stambulchik, A. Kovačević and L. Č. Popović
Faculty of Mathematics, University of Belgrade, 2019

12th Serbian Conference on Spectral Line Shapes in Astrophysics, Vrdnik 2019

SPECTRAL LINE	PHENOMENA IN EXTRAGALACTIC OBJECTS	Chair: Evangelia Lyratzi
11:30 -12:00	Stefano Bianchi: Physics of ionized gas in AGN: testing pred	lictions from first principles
12:00 – 12:30	Marco Berton : Line shapes in narrow-line Seyfert 1 galaxies properties?	s: a tracer of physical
12:30 – 12:50	Maša Lakićević: Mid-infrared and optical spectral line parar objects	meters for NLS1 and BLS1
12:50 - 13:10	Sina Chen: X-ray spectral properties of NLS1s in the 6DFGS	
13:10 – 13:30	Daria V. Kozlova: Extended ionized-gas structures in Seyfert	2 galaxy Mrk 78
13:30 – 15:00	Lunch break	
ATOMIC PARAN	METERS AND SPECTRAL LINE SHAPES	Chair: Sylvie Sahal-Bréchot
15:00 – 15:30	Darko Jevremović : Belgrade nodes of VAMDC: Databases for collisional and radiative processes needed for spectroscopy	
15:30 – 15:50	Đorđe Spasojević: On the spectral shapes of Ne II lines reco region of an abnormal glow discharge	rded from the cathode fall
15:50 – 16:10	Ibtissem Hannachi: Simulation calculations of hydrogen line electric fields	es submitted to oscillating
16:10 - 16:30	Roland Stamm: Satellite spectra for hydrogen perturbed by	oscillating fields
16:30 – 16:50	Kamel Ahmed Touati: Collisonal contribution to the spectra plasmas	l line shape in magnetized
16:50 – 17:10	Mohammed Tayeb Meftah: The influence of the magnetic f properties in warm and high dense plasma	ield on the electric
17:10 – 17:30	Coffee&tea break	
STARK EFFECT A	AND SPECTRAL LINE SHAPES	Chair: Roland Stamm
17:30 – 17:45	Nebil Ben Nessib: On the stark broadening of some Cr II spe	ectral lines in plasma
17:45 – 18:00	Nebil Ben Nessib: Atomic structure of the carbon like ion Ca	a XV
18:00 – 18:20	Abishek Chougule: The impact of improved Stark-broadening double-ionized chromium lines in early-type stars	ng widths on the modelling of
18:20 - 18:40	Zlatko Majlinger: Regularities and systematic trends on Lu I	II Stark widths
18:40 – 19:00	Milan S. Dimitrijević: Stark broadening data for spectral line example of Tb II, Tb III and Tb IV	es of rare-earth elements:
20:00	Conference Dinner	

Friday, June 7

11:00 – 11:30 Coffee&tea break

SPECTRAL LINE	RESEARCH: NEW FRONTIERS	Chair: Vladimir Srećković
10:00 - 10:30	Alexander Zakharov: Observational tests of general relativ	ity and alternative theories of
	gravity with galactic center observations using current and facilities	future large observational
	Predrag Jovanović: Possible observational signatures of su binaries in their Fe K α line profiles	permassive black hole

XII SERBIAN CONFERENCE ON SPECTRAL LINE SHAPES IN ASTROPHYSICS

June 3-7, 2019, Vrdnik, Serbia Book of Abstracts, Eds. D. Ilić, E. Stambulchik, A. Kovačević and L. Č. Popović Faculty of Mathematics, University of Belgrade, 2019

12th Serbian Conference on Spectral Line Shapes in Astrophysics, Vrdnik 2019

SPECTRAL LINE RESEARCH: NEW FRONTIERS Chair: Paola Marziani 11:30 – 11:50 Marko Stalevski: Towards a new paradigm of dust structure in AGN: Circinus galaxy and 11:50 – 12:10 Dorđe Savić: Modeling the broad emission line polarization in active galactic nuclei

Chairs: Evgeny Stambulchik, Dragana Ilić

12:10 – 12:30 Milica Vučetić, Dragana Ilić: Emission-lines of the dwarf elliptical galaxy NGC 185

SPECTRAL LINE RESEARCH: SUMMARY 12:30 – 13:00 Conference Summary

13:15 – 13:30 Official closing of the conference

13:30 - 14:30 Lunch break

14: 30 Bus departure

Posters

- 1. R. Aloui, H. Elabidi, S. Sahal-Bréchot: QUANTUM-MECHANICAL CALCULATIONS OF Ar XVI LINE **WIDTHS**
- 2. A. S. Altowyan, H. Elabidi, N. Ben Nessib: ON THE ATOMIC AND COLLISIONAL STRUCTURE OF THE ION Sc XVI
- 3. D. Alumot, E. Kroupp, E. Stambulchik, A. Starobinets, I. Uschmann, Y. Maron.: DETERMINATION OF THE ION TEMPERATURE IN A HIGH-ENERGY-DENSITY PLASMA USING THE STARK EFFECT
- 4. M. Berton, F. Gabrielli, S. Ciroi, G. La Mura: AGN FEEDBACK IN OPTICAL LINES: [O III] PROPERTIES IN FLAT-SPECTRUM RADIO QUASARS AND NARROW-LINE SEYFERT 1
- 5. N. Bon, P. Marziani, E. Bon: PROBLEMS OF AUTOMATIC IDENTIFICATION OF EXTREME ACCRETING **SOURCES**
- 6. E. Chmyreva, G. Beskin: ON SOME ASPECTS OF GALACTIC FEATURELESS-SPECTRUM SOURCES
- 7. M. Christova, M. S. Dimitrijević, S. Sahal-Bréchot: STARK BROADENING OF B I SPECTRAL LINES
- 8. M. S. Dimitrijević, A. Bultel: STARK BROADENING OF SPECTRAL LINES WITHIN 3s⁵S°-3p⁵P MULTIPLET OF NEUTRAL OXYGEN
- 9. M. S. Dimitrijević, V. A. Srećković, Lj. M. Ignjatović: THE (n-n')-MIXING PROCESSES IN THE HYDROGEN CLOUDS IN BROAD-LINE REGION OF AGNs
- 10. R. Hamdi, N. Ben Nessib, S. Sahal- Bréchot, M. S. DimitrijevIć: ON THE SEMICLASSICAL PERTURBATION STARK SHIFTS OF Ar II SPECTRAL LINES
- 11. Lj. M. Ignjatović, V. A. Srećkovlć, M. S. Dimitrijević: PHOTOIONIZATION OF THE Li₂⁺, Na₂⁺ AND LiNa⁺ MOLECULAR IONS IN ALKALI GEO-COSMICAL PLASMAS

XII SERBIAN CONFERENCE ON SPECTRAL LINE SHAPES IN ASTROPHYSICS

June 3-7, 2019, Vrdnik, Serbia
Book of Abstracts, Eds. D. Ilić, E. Stambulchik, A. Kovačević and L. Č. Popović
Faculty of Mathematics, University of Belgrade, 2019

12th Serbian Conference on Spectral Line Shapes in Astrophysics, Vrdnik 2019

- 12. D. Ilić, S. Ciroi, V. A. Srećković, M. S. Dimitrijević, L. Č. Popović: THE BROAD LINE REGION PHYSICS IN ACTIVE GALAXIES: ATOMIC PROCESSES IN THE SUPERMASSIVE BLACK HOLE VICINITY
- 13. I. Jankov, D. Ilić: MACHINE LEARNING AND THE QUASAR EMISSION LINE PROPERTIES
- 14. J. Kovačević-Dojčinović, M. Lakićević, L. Č. Popović: THE HIDDEN BROAD LINE REGION IN SPECTRA OF SEYFERT 2 GALAXIES
- 15. J. Kovačević-Dojčinović, L. Č. Popović: THE UV AND OPTICAL Fe II SEMI-EMPIRICAL MODELS AND THEIR APPLICATION FOR AGN TYPE 1 SPECTRA
- M. Lakićević, L. Č. Popović, J. Kovačević-Dojčinović: UNDERSTANDING OF THE STANDARD MODEL OF AGN THROUGH THE OPTICAL AND MID-INFRARED SPECTROSCOPY
- 17. S. Marčeta-Mandić, J. Kovačevć-Dojčinović, L. Č. Popović, M. Lakićević: THE CONNECTION BETWEEN BROAD HB RED ASYMMETRY AND GRAVITATIONAL REDSHIFT IN AGN TYPE 1
- 18. N. Milovanović, M. S. Dimitrijević: STARK BROADENING PARAMETERS USING SEMICLASSICAL METHOD OF SEVERAL S II MULTIPLETS
- 19. A. Murmantsev, A. Veklich, V. Boretskij, K. Lopatko: HYDROGEN BALMER SPECTRAL LINES IN SPECTROSCOPY OF UNDERWATER ELECTRIC SPARK DISCHARGE PLASMA
- 20. A. Nina, V. Čadež, M. Lakićević, L. Č. Popović: X-RADIATION SPECTRA IMPORTANT FOR THE D-REGION IONIZATION DURING SOLAR X-RAY FLARES
- 21. A. Nina, G. Nico: VARIATIONS IN SAR AND GNSS SIGNAL PROPAGATIONS IN THE LOW IONOSPHERE DUE TO INCREASE IN INTENSITY OF SPECTRAL LINES AND CONTINUUM DURING SOLAR X-RAY FLARES
- 22. M. Probst, W. Kollatschny: SPECTRAL VARIABILITY OF THE SEYFERT 1 GALAXY WPVS 48
- 23. H. Rakić, R. Beuc: INFLUENCE OF SPIN-ORBIT INTERACTION ON LONG-RANGE POTENTIAL CURVES OF Cs₂, Rb₂ AND Rb-Cs MOLECULES
- 24. N. Rakić, D. Ilić: FITTING THE Hβ LINE IN TYPE 1 AGNs
- 25. V. A. Srećković, Lj. M. Ignjatović, M. S. Dimitrijević: THE COLLISIONAL ATOMIC PROCESSES: RYDBERG ALKALI ATOMS
- 26. J. M. Taylor, G. De Rosa, A. King: SPAMM SPECTRAL PROPERTIES OF AGN MODELED THROUGH MCMC
- 27. R. Uklein, E. Malygin, A. Grokhovskaya, A. Perepelitsyn: PHOTOMETRIC REVERBERATION MAPPING OF AGNs AT 0.1 < z < 0.8
- 28. M. Vukčević, A. Nina, V. Čadež, L. Č. Popović: THE INFLUENCE OF SOLAR RADIATION FLUX ON POSSIBLE STATIONARY AND LOCALIZED STRUCTURES IN IONOSPHERE

LIST OF PARTICIPANTS

Victor L. Afanasiev

Special Astrophysical Observatory of Russian Academy of Science, Russia

Rihab Aloui

Ecole National Supérieure d'ingénieurs de Tunis, University of Tunis, Tunisia

Antonios Antoniou

National and Kapodistrian University of Athens, Faculty of Physics, Department of Astrophysics, Astronomy and Mechanics, Greece

Nabil Ben Nessib

Department of Physics and Astronomy, College of Sciences, King Saud University, Saudi Arabia

Marco Berton

Finnish Centre for Astronomy with ESO, Finland

Robert Beuc

Institute of Physics, Croatia

Stefano Bianchi

University of Roma 3, Italy

Edi Bon

Astronomical Observatory, Belgrade, Serbia

Nataša Bon

Astronomical Observatory, Belgrade, Serbia

Duško Borka

Atomic Physics Laboratory (040), Vinča Institute of Nuclear Sciences, Serbia

Vesna Borka Jovanović

Atomic Physics Laboratory (040), Vinča Institute of Nuclear Sciences, Serbia

Sina Chen

University of Padova, Italy

Elizaveta Chmyreva

SAO RAS, Russia

Abhishek Chougule

Institute for Astro- and Particle Physics Universität Innsbruck, Austria

Stefano Ciroi

Dept. of Physics and Astronomy -Padova University, Italy

Bozena Czerny

Center for Theoretical Physics, Poland

Gisella De Rosa

Space Telescope Science Institute, USA

Milan S. Dimitrijević

Astronomical Observatory, Belgrade, Serbia

Serguei Dodonov

Special Astrophysical Observatory Russia Academy of Science, Russia

Pu Du

Institute of High Energy Physics, Chinese Academy of Sciences, China

Aleksandra Grokhovskaya

Special Astrophysical Observatory (SAO RAS), Russia

Ibtissem Hannachi

Aix-Marseille Université, CNRS, PIIM UMR 7345, 13397 Marseille Cedex 20, France

Dragana Ilić

Department of Astronomy, Faculty of Mathematics, University of Belgrade, Serbia

Isidora Jankov

Department of Physics, University of Novi Sad, Serbia

Darko Jevremović

Astronomical Observatory, Belgrade, Serbia

Predrag Jovanović

Astronomical Observatory, Belgrade, Serbia

Andrei Klyucharev

Saint Petersburg State University, Russia

Wolfram Kollatschny

Institute for Astrophysics, Goettingen, Germany

Mohammed Koubiti

Aix-Marseille Université, France

Andjelka Kovačević

Department of astronomy, Faculty of Mathematics, University of Belgrade, Serbia

Jelena Kovačević Dojčinović

Astronomical Observatory, Belgrade, Serbia

Daria Kozlova

Ural Federal University, Institute of Natural Sciences and Mathematics; Special Astrophysical Observatory of the Russian AS, Russia

Maša Lakićević

Astronomical Observatory, Belgrade, Serbia

Hervé Lamy

Royal Belgian Institute for Space Aeronomy, Belgium

Evangelia (Valia) Lyratzi

National and Kapodistrian University of Athens, Faculty of Physics, Department of Astrophysics, Astronomy and Mechanics, Greece

Zlatko Majlinger

Astronomical Opservatory, Belgrade, Serbia

Eugene Malygin

Kazan Federal University, Russia

Sladjana Marčeta Mandić

Mathematical Faculty, University of Belgrade, Serbia

Paola Marziani

National Institute for Astrophysics (INAF), Italy

Mohammed Tayeb Meftah

Faculty of mathematics and matter sciences, University Kasdi merbah, Ouargla, 30000, Algeria

Nenad Milovanović

Astronomical Observatory, Belgrade, Serbia

Palle Møller

European Southern Observatory, Headquarters, Germany

Aleksandr Murmantsev

Faculty of Radio Physics, Electronics and Computer Systems, Taras Shevchenko National University of Kyiv, Ukraine

Lev Nagli

Ariel University, Israel

Aleksandra Nina

Institute of Physics Belgrade, University of Belgrade, Serbia

Martin Ochmann

Institute of Astrophysics, University of Göttingen, Germany

Antonio Ortiz-Mora

Department of Physics, University of Cordoba, Spain

Swayamtrupta Panda

Center for Theoretical Physics - PAS, Poland

Christian Parigger

University of Tennessee Space Institute, USA

Gillian Peach

University College London, UK

Luka Č. Popović

Astronomical Observatory, Belgrade, Serbia

Malte Andrés Probst

Institute of Astrophysics, University of Göttingen, Germany

Nemanja Rakić

Faculty of Natural Sciences and Mathematics, University of Banjaluka, BiH

Joel Rosato

Aix-Marseille University, France

Sylvie Sahal-Bréchot

Paris Observatory, PSL LERMA, France

Dorđe V. Savić

Astronomical Observatory, Belgrade, Serbia

Elena Shablovinskaya

Special Astrophysical Observatory of RAS, Russia

Saša Simić

Faculty of Sciences, Department of Physics, Kragujevac, Serbia

Djordje Spasojević

Faculty of Physics, University of Belgrade, Serbia

Vladimir A. Srećković

Institute of Physics, Belgrade, Serbia

Marko Stalevski

Astronomical observatory, Belgrade, Serbia

Evgeny Stambulchik

Weizmann Institute of Science, Israel

Roland Stamm

Aix Marseille University, France

Dimitrios Stathopoulos

National and Kapodistrian University of Athens, Faculty of Physics, Department of Astrophysics, Astronomy and Mechanics, Greece

Joanna Taylor

Space Telescope Science Institute, USA

Kamel Ahmed Touati

Lycée Professionnel, France

Dimitrios Tzimeas

National and Kapodistrian University of Athens, Greece

Roman Uklein

Special Astrophysical Observatory of RAS, Russia

Peter van Hoof

Royal Observatory of Belgium

Veljko Vujčić

Astronomical Observatory, Belgrade, Serbia

Miroslava Vukčević

Astronomical Observatory, Belgrade, Serbia

Alexander Zakharov

Institute of Theoretical and Experimental Physics

AUTHORS' INDEX

Abo Zalam A. 19 Afanasiev V. L. 13, 60 Almodlej A. 37, 38

Aloui R. 73

Altowyan A. S. 74 Alumot D. 75 Alwadie N. 37, 38

Antoniou A. 39, 51, 66, 68

Arbutina B. 69 Baraffe I. 30 Barthélemy M. 26

Ben Nessib N. 37, 38, 74, 82

Berton M. 14, 41, 76

Beskin G. 78 Beuc R. 95

Bezuglov N. N. 19 Bianchi S. 15 Björklund I. 14

Bon E. 40, 53, 77 Bon N. 40, 53, 77 Boretskij V. 91

Borka D. 24

Borka Jovanović V. 24

Bultel A. 80 Čadež V. 92, 100 Cessateur G. 26 Chatzikos M. 33 Chen S. 41 Chmyreva L. 78 Chougule A. 42 Christova M. 79

Chubb K. 30 Ciroi S. 16, 41, 76, 84 Congiu E. 14, 41

Cracco V. 16 Czerny B. 17, 57

Danezis E. 39, 51, 66, 68

del Olmo A. 53 De Rosa G. 18, 98 Díaz-Soriano A. 56 Di Mille F. 41

Dimitrijević M. S. 19, 37, 38, 42, 43, 52, 56, 63, 79, 80, 81, 82, 83, 84, 90, 97

Dodonov S. N. 21 D'Onofrio M. 53

Du P. 22

Dultzin D. 53 Egovor O. 69 Elabidi H. 73, 74 Fan J. H. 41

Ferland G. J. 33 Foschini L. 41 Gabrielli F. 76 Gallagher J. 16 Ganci V. 40

Goad M. R. 18

Goosmann R. W. 60 Grokhovskaya A. A. 21, 99

Guzmán F. 33 Hamdi R. 82

Hannachi I. 32, 44, 65

Haouas L. 46 Horne K. 18

Ignjatović Lj. M. 63, 81, 83, 97 Ilić D. 48, 59, 69, 84, 85, 96

Ivanović N. 62 Ivanović S. 23 Jankov I. 85 Järvelä E. 14 Jevremović D. 23 Jovanović P. 24

King A. 98

Klyucharev A. N. 19 Kollatschny W. 47, 55, 94

Konjević N. 62 Korista K. T. 18 Kotulla R. 16 Koubiti M. 25 Kovačević A. 48

Kovačević-Dojčinović J. 86, 87, 88, 89

Kozlova D. V. 49 Kriss G. A. 18

Kroupp E. 75

Lähteenmäki A. 14

Lakićević M. 50, 86, 88, 89, 92

La Mura G. 41, 76

Lamy H. 26 Li Y-R. 22 Lilensten J. 26

Lopatko K. 91

Lyratzi E. 39, 51, 66, 68

Mailinger Z. 52 Malygin E. 99 Marandet Y. 44, 65 Marčeta-Mandić S. 89

Marin F. 60

Marinković B. P. 23

Maron Y. 75

Marziani P. 40, 53, 57, 77 Meftah M. T. 46, 67 Meireni M. 44, 65 Miculis K. 19 Milovanović N. 90 Moiseev A. V. 49, 69

Møller P. 28

Murmantsev A. 91

Nagli L. 54 Nedić N. 62 Negrete C. A. 53 Nico G. 93

Nina A. 92, 93, 100 Ochmann M. W. 47, 55

Onić D. 69 Orio M. 16 Ortiz-Mora A. 56 Panda S. 57 Parigger C. 29 Peach G. 30 Perepelitsyn A. 99

Peterson B. M. 18 Petrov N. 69

Phillips M. 30

Popović L. C. 24, 31, 48, 50, 58, 59, 60, 84, 86, 87, 88, 89, 92, 100

Probst M. 94 Przybilla N. 42

Raichlin Y. 54 Rakić H. 95 Rakić N. 59, 96

Romero-Colmenero E. 16 Rosato J. 32, 44, 65

Sahal-Bréchot S. 73, 79, 82

Sarsa A. 56 Savić D. V. 60

Shablovinskaia E. 13, 61

Simić S. 58 Šišović N. 62 Smirnova A. A. 49 Songsheng Y-Y. 22 Spasojević Dj. 62

Srećković V. A. 19, 23, 52, 63, 81, 83,

84, 97

Stalevski M. 64 Stambulchik E. 54, 75 Stamm R. 32, 44, 65 Starobinets A. 75

Stathopoulos D. 39, 51, 66, 68

Taylor J. M. 98 Terreran G. 14 Tijani A. 67 Touati K. 46, 67 Tremblin P. 30

Uklein R. 99

Tzimeas D. 39, 51, 66, 68

Urošević D. 69 Uschmann I. 75 Uskoković N. 23 van Hoof P. A. M. 33 Veklich A. 91 Vučetić M. M. 69 Vujčić V. 23 Vukčević M. 100

Wang J-M. 22 Weilbacher P. 47 Williams R. J. R. 33 Xiao M. 22

Yubero C. 56 Yurchenko S. 30 Zakharov A. 34

CIP - Каталогизација у публикацији Народна библиотека Србије, Београд

52-355.3(048) 533.92:537.228.5(048) 539.184.27(048)

SERBIAN Conference on Spectral Line Shapes in Astrophysics (12; 2019; Vrdnik)

Book of Abstracts / XII Serbian Conference on Spectral Line Shapes in Astrophysics, [June 3-7, 2019, Vrdnik, Serbia]; [organized by] Faculty of Mathematics, University of Belgrade [[and] Astronomical Observatory Belgrade [and] Faculty of Sciences, University of Kragujevac]; eds. Dragana Ilić ... [et al.]. - Belgrade: University, Faculty of Mathematics, 2019 (Beograd: Donat Graf). - 110 str.: ilustr.; 24 cm

Tiraž 90. - Registar.

ISBN 978-86-7589-134-5

- 1. Matematički fakultet (Beograd) 2. Astronomska opservatorija (Beograd) 3. Prirodno-matematički fakultet (Kragujevac)
- а) Астрофизика Апстракти b) Плазма Спектрална анализа Апстракти
- с) Штарков ефекат Апстракти

COBISS.SR-ID 276409868